

TECHNICAL REFERENCE GUIDE AND PARTS OVERVIEW

Standing and Raising Aids Floor lifts





Design Policy and Copyright

® and ™ are trademarks belonging to the Arjo group of companies.

© Arjo 2022.

As our policy is one of continuous improvement, we reserve the right to modify designs without prior notice.

The content of this publication may not be copied either whole or in part without the consent of Arjo.

Content

	Key features	58
	Product information	59
Mobility Gallery	8 Product nomenclature	60
QR Codes.	Most samman spara parts and assessaries	60
	Spreader bars with compatible slings	61
STANDING AND RAISING AIDS	Spare requirements	63
STANDING AND RAISING AIDS	Maxi Twin® Compact	65
	Key features	66
FLOOR LIFTS	Product information	67
Sara solution chart	16 Product nomenclature	68
Floor lift solution chart	17 Most common spare parts	68
Carry diagram and Delete at Aid	Spreader bars with compatible slings	69
Standing and Raising Aid	Space requirements	
Sara® Flex	21 Maxi 500 TM	71
Key features	22 Key features	
Product information	Product information	73
Product nomenclature	Product nomenclature	74
Most common spare parts and accessories	25 Most common spare parts and accessories	
Compatible slings	26 Spreader bars with compatible slings	
Space requirements	26 Space requirements	
Sara® Stedy & Sara® Stedy Compact	27 Minstrel	79
Key features	28 Key features	80
Product information	29 Product information	81
Product nomenclature	30 Product nomenclature	82
Most common spare parts	Most common spare parts and accessories	82
Compatible slings		
Space requirements		
Sara® Plus		
Key features		
Product information		
Product nomenclature	36 Product nomenclature	
Most common spare parts and accessories	36 Most common spare parts and accessories	
Slings		
Space requirements		
Walker®		
Key features	40 Accessories	91
Product information	41 Maxi Cart 2	93
Product nomenclature	42 Key features	93
Most common spare parts and accessories	42 Product nomenclature	
Space requirements	43 Product dimension	
	Wall hooks	95
Floor lifts	45 Part numbers	95
Maxi Move®	47 Product Dimension	95
Key features	48	
Product information	49 APPENDIX	
Product nomenclature	50	00
Wheels/legs options	Metric conversions and equivalents	
Most common spare parts and accessories	Glossary	
Spreader bars with compatible slings	51	

At Arjo, we believe that empowering movement within healthcare environments is essential to quality care.

Our products and solutions are designed to promote a safe and dignified experience through patient handling, medical beds, personal hygiene, disinfection, diagnostics, and the prevention of pressure injuries and venous thromboembolism.

With 60 years caring for patients and healthcare professionals, we are committed to driving healthier outcomes for people facing mobility challenges.



Mobility Gallery

The Mobility Gallery uses colour coded icons from A to E to represent the 5 levels of functional mobility. Each level of mobility is personified in the characters Albert, Barbara, Carl, Doris and Emma.

Mobility, as well as the patients' self-reliance, largely determines the physical assistance someone needs and the physical loads (static and dynamic) on the caregivers.

Reduced mobility will result in an increased need for help and eventually more equipment to assist. Without the right equipment, this assistance results in more physical loads for the caregivers. Good quality of care not only takes the patient's mobility into account, but also the caregivers'health. Quality of work and quality of care are linked when it comes to mobility.

These icons are also used within the Mobility Classification Tool and referenced in the International Standardization Organization Technical Report 2011.¹



¹ International Standardisation Organisation Technical Report: Ergonomics: manual handling of people in the healthcare sector. TR12296 (2012)



QR Codes

Visit the webpage

If you want more information about the products contained within this document, "Visit the webpage" QR Code. please point out the standard Camera application of your mobile device (iOS or Android) to scan it and follow the popup. It will lead you to the Arjo webpage dedicated to the specific product.





Example of The QR Code leads to the Arjo website

Augmented reality

Some products have a "View in AR" QR Code on their main page. You can apply the same scanning behavior with your Mobile Phone or Tablet, to see the product in Augmented Reality, at scale. Make sure the ambient light in the room is good enough, and point your device to the floor or ceiling to see the model in Augmented Reality.





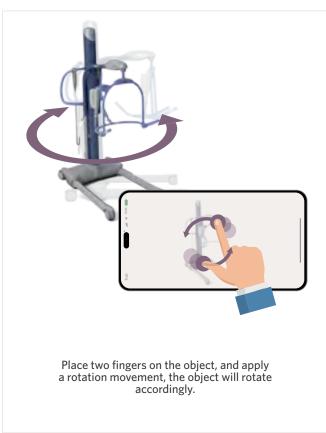
Example of Arjo Floor Lifts in Augmented Reality

Augmented reality


You can move around the product to see details. You can also interact with the product, using intuitive finger movements on your device screen. Thus, you can move the virtual object on a table, modify its size or apply a rotation to it, in order to place it in the correct axis to pass a door, for example.

Note that, at 100%, the virtual object is approximately at its real life scale.

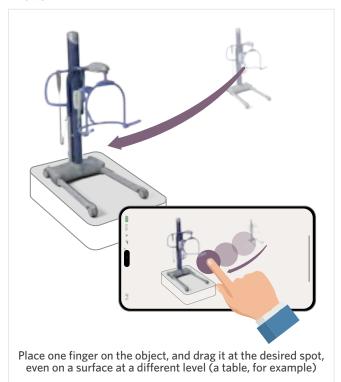
Rotate



Scale up/down



Move



Note that you can combine this movement with the camera/ device movement to move the object to a place not reachable otherwise.





Standing and Raising Aids Floor lifts







Standing and Raising Aids Floor lifts



Sara Flex



Sara Plus



Sara Stedy



Sara Stedy Compact



Walker

Floor lifts



Maxi Move





Maxi Twin



Maxi Twin Compact



Minstrel



Tenor

Sara solution chart

STANDING AND RISING AIDS

	SARA FLEX	SARA STEDY	SARA STEDY COMPACT	SARA PLUS	WALKER
GENERAL DIMENSIONS					
Maximum safe working load	200 kg (440 lbs)	182 kg (400 lbs)	182 kg (400 lbs)	190 kg (420 lbs)	136 kg (300 lbs)
Lift weight (including battery)	53,6 kg (118 lbs)	29,4 kg (64,8 lbs)	29,4 kg (64,8 lbs)	78,7 kg (173,5 lbs)	53 kg (117 lbs)
Minimum total storage height	1162 mm (45 3/4")	1050 mm (41 5/16")	960 mm (37 13/16")	1195 mm (47'')	1165 mm (45 7/8")
Minimumimum lifting height	991 mm (39")	N/A	N/A	906 mm (35 5/8")	N/A
Maximum lifting height	1518 mm (59 3/4")	N/A	N/A	1497 mm (58 7/8")	N/A
External width of chassis, legs closed	660 mm (26")	490 mm (19 5/16")	490 mm (19 5/16")	646 mm (25 7/16")	843 mm (33 1/8")
External width of chassis, legs open	1029 mm (40 1/2")	880 mm (34 5/8")	880 mm (34 5/8")	1107 mm (44'')	N/A
Internal width of chassis, legs closed	530 mm (20 7/8")	360 mm (14 3/16")	360 mm (14 3/16")	534 mm (21")	694 mm (27 5/16")
Internal width of chassis, legs open	899 mm (35 3/8")	750 mm (29 1/2")	750 mm (29 1/2")	1002 mm (39 7/16")	N/A
Leg clearance (floor to top of legs)	108 mm (4 1/4")	100 mm (3 15/16")	100 mm (3 15/16")	115 mm (4 1/2")	164 mm (6 1/2")
Chassis clearance (floor to bottom of chassis)	23 mm (1")	30mm (13/16")	30mm (13/16")	30 mm (13/16")	117 mm (4 7/8")
Lift total length	996 mm (39 3/16")	920 mm (36 3/16")	890 mm (35")	1033 mm (40 5/8")	1040 mm (41")
Turning Radius	1208 mm (47 1/2")	1040 mm (40 15/16")	1020 mm (40 3/16")	1235 mm (48 5/8")	1320 mm (52")
GENERAL FEATURES					
Lift protection class	IP 24	N/A	N/A	IPX 4	IPX4
Handcontrol protection class	IPX 7	N/A	N/A	IPX 7	N/A
Battery	Rechargeable sealed lead acid	N/A	N/A	Rechargeable sealed lead acid	Rechargeable sealed lead acid
Battery capacity	24V DC 4Ah	N/A	N/A	24V DC 6Ah	24V DC 4Ah
Battery charge indicator	YES	N/A	N/A	YES	N/A - Buzzer sound
Scale	Optional	NO	NO	Optional	N/A
Scale powering	Uses floor lift battery	N/A	N/A	Uses floor lift battery	N/A
Car extraction	NO	NO	NO	NO	NO
Approval	IEC ISO 10535 60601-1	EN ISO 10535	EN ISO 10535	EN ISO 10535 IEC 60601-1	IEC ISO 10535 60601-1
Maximum sound power level	50 dBA	N/A	N/A	74 dbA	65 dBA
COMPLIANCES					
dsdc Dementia Design Accredited Product	•	•	•		
MOBILITY LEVEL COMPATIBILIT	Υ				
Albert					
Barbara		•	•		•
Carl	•			•	
Doris				•	
Emma					

¹ DSDC Dementia Design Accredited Product The Dementia Services Development Centre at the University of Stirling has reviewed Sara Stedy and awarded it a DSDC Product Accreditation Rating Class 1B.

Floor lifts solution chart

PASSIVE FLOOR LIFTS

	MAXI MOVE	MAXI 500	MAXITWIN	MAXITWIN COMPACT	MINSTREL	TENOR
GENERAL DIMENSION				- COMITACI		
Maximum safe working load	227 kg (500 lbs)	227 kg (500 lbs)	182 kg (400 lbs)	160 kg (350 lbs)	190 kg (419 lbs)	320 kg (704 lbs)
Maximum safe working load with extended jib	130 kg (287 lbs)	N/A	N/A	N/A	N/A	N/A
Lift weight (incl. battery & Spreader bar)	70 kg (154 lbs)	57 kg (126 lbs)	58 kg (126 lbs)	48 kg (103 lbs)	56 kg (123 lbs)	69,1 kg (152,3 lbs)
Maximum lifting height	1575 mm (62")	1860 mm (73 1/4'')	1460 mm (57 9/16")	1375 mm (54 9/64")	2000 mm (8 3/4")	1860 mm (73 3/16")
Minimim lifting height	225 mm (8 3/4")	650 mm (25 5/8'')	230 mm (9 1/16")	290 mm (11 3/8")	625 mm (24 1/2")	600 mm (23 5/8")
Lifting stroke	1350 mm (53 1/8")	1210 mm (47 5/8'')	1230 mm (48 15/32")	1080 mm (42 1/2")	1375 mm (54 9/64")	1260 mm (49 9/16")
Minimum total storage height	1402 mm (55 1/4")	1320 mm (52")	1370 mm (54")	1125 mm (44 1/4")	1330 mm (52 13/32")	1470 mm (57 7/8")
External width legs closed	718 mm (28 1/4)	680 mm (26 3/4")	755 mm (29 3/4")	660 mm (26")	645 mm (24,4")	745 mm (29 3/8")
External width legs open	1196 mm (47 1/8")	1080 mm (42 1/2")	1371 mm (54")	1105 mm (43 1/2")	1181 mm (46,5")	1250 mm (49 7/32")
Internal width leg closed	578 mm (22 3/4")	550 mm (21 5/8")	630 mm (24 7/8")	520 mm (20 1/2")	545 mm (21,46")	625 mm (24 9/16")
Internal width leg open	1074 mm (42 1/4")	950 mm (37 3/8")	1231 mm (48 7/16")	965 mm (38")	1080 mm (42 1/2")	1160 mm (45 5/8")
Leg clearance (floor to top of legs)	115 mm 4 1/2" (std) 101 mm 4" (low castor) 57 mm 2 1/4" (extra low)	120 mm (4 3/4")	115 mm (4 9/16")	115 mm (4 1/2")	110 mm (4,3")	105 mm (4 3/32")
Chassis clearance (floor to bottom of chassis)	25 mm (1'')	28 mm (11/8")	31mm (11/4")	30mm (11/4")	45mm (13/4")	20mm (13/16")
Lift total length	1118 mm (44")	1140 mm (44 7/8")	1298 mm (51 1/8")	1100 mm (43")	1275 mm (50 1/4")	1485 mm (58,5")
Turning diameter	1222 mm (48'')	1330 mm (52 3/8")	1440 mm (56 11/16")	1310 mm (51 1/2")	1420 mm (55 15/16")	1650 mm (65")
GENERAL FEATURES						
Lift protection class	IPX4	IP 24	IP24	IP24	IPX4	IPX4
Handcontrol protection class	IPX7	IPX7	IPX7	IPX7	IPX7	IPX7
Battery	24V, 4 Ah	24V, 4 Ah	24V, 2,5 Ah NiMH	24V, 2,5 Ah NiMH	24V, 4 Ah	24V, 4 Ah
Battery Charge Indicator	YES	YES	YES	YES	YES	YES
Service meter (displays the total usage of time)	YES	YES	N/A	N/A	YES	YES
Emergency stop and system failure override	YES	YES	YES	YES	YES	YES
Automatic safety cut out if lowered onto an obstacle	YES	YES	YES	YES	YES	YES
Low friction castors, the rear two with breaks	YES	YES	YES	YES	YES	YES
Maximum sound power level	61.9 dBA	50 dBA	49 dBA	49 dBA	53 dBA	71 dBA
Floor pickup	YES	YES	YES	YES	YES	YES
Car extraction	NO	NO	NO	YES	NO	NO
Approval	IEC 60601-1 IEC 60601-1-11 EN ISO 10535	IEC 60601-1 EN ISO 10535	IEC 60601-1 IEC 60601-1-11 EN ISO 10535	IEC 60601-1 IEC 60601-1-11 EN ISO 10535	IEC 60601-1-11 EN ISO 10535	IEC 60601-1 EN ISO 10535

		MAXI MOVE	MAXI 500	MAXI TWIN	MAXITWIN COMPACT	MINSTREL	TENOR
МОВ	ILITY LEVEL COMPA	TIBILITY					
À	Albert						
(h)	Barbara						
(§)	Carl						
(3)	Doris	•	•	•	•	•	•
	Emma	•	•	•	•	•	•

Standing and Raising Aid







Sara® Flex



Designed to make every-day transfer and care tasks easier, Sara Flex equips one caregiver with the ability to assist a patient or resident from a seated to a standing position, in one natural movement.

ARJO MOBILITY GALLERY



С

C. Able to partially bear weight on at least one leg. Uses a wheelchair for moving a distance. Please contact Arjo for further information.





SCALE (OPTION)

Built in electronic scale shows the patient's weight on the display of the hand control.

CAREGIVER HANDLE ·

Curved handle enables the caregiver to choose where to hold.

EASY-TO-USE HAND CONTROL WITH DISPLAY

The hand control is on a long flexible cord that enables the caregiver to stay close to the patient throughout the transfer.

LOW HORIZONTAL FOOTPLATE

Keeping the patient's feet close to the ground means their knees are not raised too high, making the standing task easier.

PATIENT HANDLE

The contrast-coloured angled patient handle positions the hands, wrists and elbows throughout the sit-to-stand movement.

FLEXIBLE SILICONE LEG SUPPORT

Curved design with a soft and flexible surface that supports the lower legs and knees throughout the sit-to-stand

Requiring no adjustments, the large surface caters for a broad range of patients while delivering good comfort.

FLEXIBLE SILICONE LEG STRAP

Positioned low and with and multiple adjustment options to ensure patients can be securely positioned from a seated to a standing position.

TOTAL LOCK BRAKES

Both axis of the wheels are lockable.





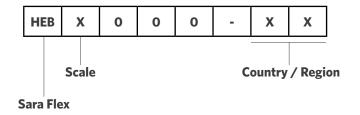




PRODUCT INFORMATION

GENERAL				
Maximum safe working load	200 kg (440 lbs)			
Lift weight (incl battery)	53 kg (117 lbs)			
Minimum total storage height	1162 mm (45 3/4")			
Minimum lifting height	991 mm (39")			
Maximum lifting height	1518 mm (59 3/4")			
External width legs closed	660 mm (26")			
External width legs open	1029 mm (40 1/2")			
Internal width leg closed	530 mm (20 7/8")			
Internal width leg open	899 mm (35 3/8")			
Leg clearance (floor to top of legs)	108 mm (4 1/4")			
Chassis clearance (floor to bottom of chassis)	23 mm (15/16")			
Lift total length	996 mm (39 3/16")			
Turning radius	1208 mm (47 9/16")			
Lift protection class	IP24			
Hand control protection class IPX7	IPX7			
Battery 24V, 4 Ah				
Battery charge indicator				
Service meter - displays the total time in use (hours)				
Emergency stop and system failure override				
Automatic safety cut out if lowered onto an obstacle				
Low-friction castors, the rear two with brakes				
APPROVAL				
60601-1				
ISO 10535				
ELECTRICAL				
Degree of protection - electrical shock	Type BF			
Lift - protection class	IP24			
Hand control - protection class	IPX7			
Battery type	Rechargeable - sealed lead acid			
Battery part number	NDA0100-20			
Battery capacity	24V DC 4Ah			
Battery charger	NDA8200			
Lift - protection class - shock protection	Internally powered equipment			
Lift nominal voltage	24V DC			
Fuse	15A type AGC fuse			
Operating force of controls	<5 N			
Maximum duty cycle, lift actuator	10% Maximum (2 min ON / 18 min OFF)			
Maximum duty cycle, leg spread actuator	10% Maximum (2 min ON / 18 min OFF)			
Maximum sound power level	50dB			

PRODUCT NOMENCLATURE





SC	ALE:
0	None
1	Standard scale
2	Class III scale

COU	NTRY/REGION:
00	Central Warehouse (Bare product)
01	United State of America
02	Canada
03	Belgium
04	Switzerland
05	Germany
06	France
07	Netherlands
08	United Kingdom
09	Italy
10	Spain
12	Poland

COU	NTRY/REGION:
13	China
14	Middle East
15	Portugal
17	Czech Republic
19	Lithuania
20	Russia
21	Turkey
22	Australia
23	New Zealand
24	Slovakia
25	Austria
26	Hong Kong

COU	NTRY/REGION:
27	Singapore
28	Japan
29	Korea
30	India
31	South Africa
32	Nigeria
33	Brazil
34	Scandinavia
98	Europe
99	International
N/A	Europe + UK

General Note: Product and accessories availability may vary depending on your region.

MOST COMMON SPARE PARTS AND ACCESSORIES

	ARTICLE #	DESCRIPTION
	ARTICLE #	DESCRIPTION
1	NDA0100-20	Battery pack
2	NDA8200-INT	Universal wall charger
3	000.20485	Caster with brake 100mm (2pcs)
4	000.20475	Caster 86 mm (2 pcs)
5	AH1001017	Leg (2 pcs)
6	700-27034	Leg Cover Kit Accessory
7	AH1002790	Mast
8	AH1001064	Lifting Arm Actuator
9	AH1003008	Mast Cover front
10	AH1003009	Mast Cover back
11	AH1002975	Maneuvering/Caregiver Handle
12	700-27044	Leg Strap attachment
13	700-27041	Central hook kit



or accessories.
For a complete list, refer to the product parts list.
Document: #05.KL.00EN - Advantum: #100073250

























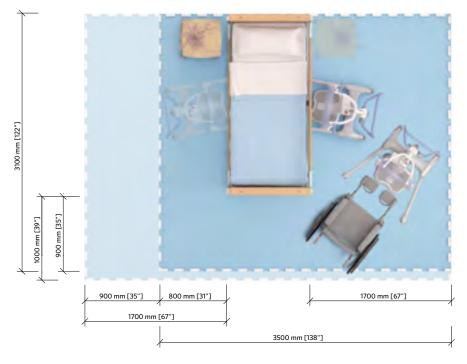


COMPATIBLE SLINGS

ARTICLE #	NAME	SIZE
MAA3060M	Transfer Sling, Roll	One size
MAA3061M	Transfer Sling, Flat	One size
MAA3070M	Standing Sling, Roll	One size
MAA3071M	Standing Sling, Flat	One size
MFA3000	SARA 3000 Flites	One size
TSS.500 → TSS.504	Sara 3000 Standing Sling with fixed support belt	S M L XL XXL
TSS.500S-IC \rightarrow TSS.503S-IC	Sara 3000 Standing Sling with separate support belt 1 Clip closing	S M L XL
$TSS.500W \to TSS.503W$	Wipeable Standing Clip Sling	S M L XL
TSS.501SV → TSS.502SV	Sara 3000 Standing Sling with separate support belt and hook and loop fastener	M
TSS.511	SARA 3000 Transfer Sling	One size
$TSS.501A \to TSS.503A$	Sling split hook and loop attachement 1 clip	M L XL

Note: Article numbers with "A-suffix" (e.g. TSS-501A) has a BAA (Buy American Act) compliant country of origin.

SPACE REQUIREMENTS



For more information about Space requirement, consult the Arjo Guide for Architects and Planners website.





- Blue area shows the minimum working area required for the staff to be able to use the floor lift in an ergonomic way from one side.
- Light blue area shows required extension of working area to facilitate activities from either side to provide adequate access for the patient, floor lift and assisting carer.



Sara® Stedy & Sara® Stedy Compact



Sara Stedy and Sara Stedy Compact enable a single caregiver to assist patients or residents perform sit to stand transfers throughout the day.

ARJO MOBILITY GALLERY



В

B. Ambulatory to some degree but may use a walking frame/crutches for support. Please contact Arjo for further information.

Sara Stedy



Sara Stedy Compact



Visit the webpage



SARA STEDY

Designed for patients 149-193 cm (4'11"- 6'6"), and weighing up to 182 kg (400 lbs).



SARA STEDY COMPACT

Designed for smaller patients, 138-172 cm (4'6"- 5'8") tall and weighing up to 182 kg (400 lbs).



CROSSBAR HANDLE ·

Allows the patient to support themselves actively by pulling.

PIVOTING SEAT OPENING

The pivoting seat can be moved out to enable the patient to stand, and provides an angled seated support during the transfer.

KNEE SUPPORT -

The knee pad provides support for raising into standing and also to the patient's legs during the transfer.

TOTAL LOCK BRAKES -

Both axis of the wheels are lockable

PEDAL-OPERATED CHASSIS LEGS -

Easily adjusted for access to wide chairs.







PRODUCT INFORMATION

GENERAL		
	Sara Stedy	Sara Stedy Compact
Maximum safe working load	182 kg (400 lbs)	182 kg (400 lbs)
Weight	29,4 kg (64,82 lbs)	28,3 kg (62,5 lbs)
Minimum total storage height	1050 mm (41 1/3")	960 mm (37.8")
External width legs closed	490 mm (19 1/3")	490 mm (19 1/3")
External width legs open	880 mm (34 5/8")	880 mm (34 5/8")
Total length	92 cm (36 3/16")	89 cm (35")
Total height	105 cm (41 5/16")	96 cm (37 13/16")
Height of chassis	10 cm (3 7/8")	10 cm (3 7/8")
Internal width legs closed	36 cm (14 3/16")	36 cm (14 3/16")
Internal width legs open	75 cm (29 1/2")	75 cm (29 1/2")
APPROVALS		

The products are in compliance with current legislation and applicable product standards

ISO 10535

PRODUCT NOMENCLATURE





MODEL:	
2000	Standard
3000	Compact

General Note: Product availability may vary depending on your region.

MOST COMMON SPARE PARTS

	ARTICLE #	DESCRIPTION
1	700-12343	Knee pad replacement kit
2	700-12371	Seat replacement (Left)
3	700-12370	Seat replacement (Right)
4	700-27072	Cushion kit
5	700-12325	Base replacement kit
6	700-12353	Handle bar replacement kit
7	700-27026	Casters kit (Front)
8	700-00094	Casters kit (Rear)

This list represents the most frequently sold spare parts and/ or accessories. For a complete list, refer to the product parts list.















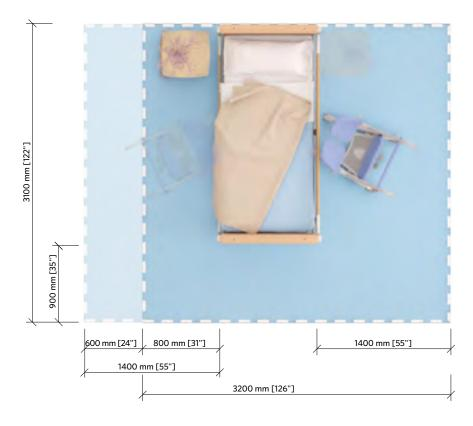


COMPATIBLE SLINGS

ARTICLE #	NAME	SIZE
MAA3060M	Transfer Sling, Roll	One size
MAA3061M	Transfer Sling, Flat	One size
MAA3070M	Standing Sling, Roll	One size
MAA3071M	Standing Sling, Flat	One size
MFA3000	SARA 3000 Flites	One size
TSS.500 → TSS.504	Sara 3000 Standing Sling with fixed support belt	S M L XL XXL
TSS.500S-IC → TSS.503S-IC	Sara 3000 Standing Sling with separate support belt 1 Clip closing	S M L XL
$TSS.500W \to TSS.503W$	Wipeable Standing Clip Sling	S M L XL
TSS.501SV → TSS.502SV	Sara 3000 Standing Sling with separate support belt and hook and loop fastener	M
TSS.511	SARA 3000 Transfer Sling	One size
TSS.501A → TSS.503A	Sling split hook and loop attachement 1 clip	M L XL

Note: Article numbers with "A-suffix" (e.g. TSS-501A) has a BAA (Buy American Act) compliant country of origin.

SPACE REQUIREMENTS



For more information about Space requirement, consult the Arjo Guide for Architects and Planners website.



- Blue area shows the minimum working area required for the staff to be able to use the floor lift in an ergonomic way from one side.
- Light blue area shows required extension of working area to facilitate activities from either side to provide adequate access for the patient, floor lift and assisting carer.





Sara® Plus

Sara Plus is a powered standing and raising aid designed for active transfers, balance, stepping and gait training.

ARJO MOBILITY GALLERY



C. Able to partially bear weight on at least one leg. Uses a wheelchair for moving a distance. **D.** Unable to weight bear through feet. Is able to sit if well supported. Please contact Arjo for further information.



SCALE (OPTION)

The scale can be used to weigh patients, and monitor their weight-bearing capacity when Sara Plus is used without the footplate.

ARC REST

The arc rest supports the patient's arms and upper body and can help them support their weight through their shoulders in addition to their feet.

DUAL CONTROLS

Dual controls on the mast and the hand control. Using the hand control gives the caregiver the opportunity to move and stay close to the patient and maintain good eye contact throughout the process.



The pro-active knee pad provides support and stability, while also allowing natural forward movement of the knees and flexion of the ankles during standing and sitting actions.

DETACHABLE FOOTPLATE

Detachable footplate enables stepping and gait training with the patient's feet directly on the floor.







PRODUCT INFORMATION

GENERAL	
Maximum safe working load	190 kg (420 lbs)
Lift weight (incl battery)	78.7 kg (173.5 lbs)
Minimum total storage height	1195 mm (47")
Minimum lifting height	906 mm (35 5/8")
Maximum lifting height	1497 mm (58 7/8")
External width legs closed	646 mm (25 3/8")
External width legs open	1107 mm (44")
Internal width leg closed	534 mm (21")
Internal width leg open	1002 mm (39 3/8")
Leg clearance (floor to top of legs)	116 mm (4 1/5")
Chassis clearance (floor to bottom of chassis)	30 mm (11/5")
Lift total length	1033 mm (40 5/8")
Turning radius	1235 mm (48 5/8")
Lift protection class	IPX4
Hand control protection class	IPX7
Battery	24V, 6 Ah
Battery charge indicator	

Service meter - displays the total time in use (hours)

Emergency stop and system failure override

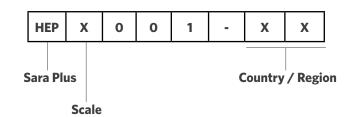
Automatic safety cut out if lowered onto an obstacle

Low-friction castors, the rear two with brakes

APPROVALS

The product is in compliance with current legislation and applicable product standards.

Safe working load (SWL)	190 kg (420 lbs)
Accuracy - Standard scale	2-120 kg +/- 100 g (4-240 lb +/- 3.5 oz) 120-190 kg +/- 1000 g (240-418 lb +/- 7 oz)
Power supply	Main lift battery
Operating temperature range	+5°C to +35 °C (+41 °F to +95 °F)
Weight - scale unit	Approx 10.6 kg (18 lbs)
Protection	IP 24
In accordance with	EN ISO 10535 IEC 60601-1





SCALE:		
0	None	
1	Standard scale	
2	Class III scale	

COUNTRY/REGION:		
Empty	European plug of main lead (Type C)	
UK	British plug of main lead (Type G)	
US	American plug of main lead (Type A)	
AU	Australia plug of main lead (Type I)	
CN	Chinese plug of main lead (Type A with CCC mark)	
BR	Brazil plug of main lead (Type C with inmetro approval)	
IL	Israel plug of main lead (Type H)	
KR	Korean plug of main lead (Type F with KSC8305 approval)	
ZA	South african plug of main lead (Type M)	
JP	Japanese plug of main lead (Type A with PSE approval)	

General Note: Product availability may vary depending on your region.

MOST COMMON SPARE PARTS AND ACCESSORIES

	ARTICLE #	DESCRIPTION
1	HMX977	4 functions handset
2	SPL3021	Battery pack
3	KKS5050	Commode package (commode frame & seat)
4	KKA5180	Footboard narrow
4	KKA5190	Footboard standard
4	KKA5200	Footboard extension 100 mm (3")
5	KKA5210	Kneepad standard
5	KKA5220	Kneepad wide
6	KKS5004	Arc rest with handgrips
7	KKS5006	Grab handle assembly
8	SPL3002	Rear braked castor 100 mm (3")
9	SPL3001	Front castor 100 mm (3")
	KKX53400.0	Kneepad fleece cover
	KKA5110	Kneepad strap
	SPL3024S	Wall-mounted charger
	KKS5240	Sara Plus look & lock assy
	KKA5170	Arm straps

This list represents the most frequently sold spare parts and/ or accessories. For a complete list, refer to the product parts list.















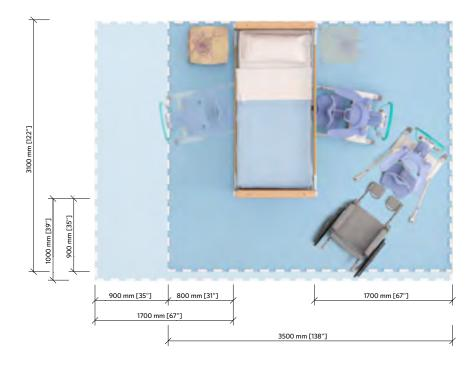




SLINGS

ARTICLE #	NAME	SIZE
KKA5120	Sara Plus Standing Sling	S M L XL
KKA5130M	Sara Plus Walking Sling	S M L XL
KKA5370	Sara Plus EPS Sling (BOS Sling)	XS S M L XL
KKA6000	Wipeable Standing C-Hook sling	S M L XL
MFA4000	SARA Plus Flites	One size

SPACE REQUIREMENTS



For more information about Space requirement, consult the Arjo Guide for Architects and Planners website.





- Blue area shows the minimum working area required for the staff to be able to use the floor lift in an ergonomic way from one side.
- Light blue area shows required extension of working area to facilitate activities from either side to provide adequate access for the patient, floor lift and assisting carer.





Walker®

Walker provides the support for taking that first step - for both patient or resident and physiotherapist.

ARJO MOBILITY GALLERY



В

B. Ambulatory to some degree but may use a walking frame/crutches for support. Please contact Arjo for further information.





HAND CONTROL

Walker has a hand control that allows the physiotherapist to stay close to the patient.

STRAIGHT STEERING

Straight steering to assist the patient walk in a straight line and to facilitate transportation in the corridor.

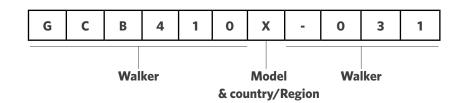






PRODUCT INFORMATION

GENERAL			
Maximum safe working load	136 kg (300 lbs)		
Lift weight (incl battery)	53 kg (117 lbs)		
Minimum total storage height	1165 mm (45 7/8")		
External width legs closed	843 mm (33 1/4")		
Internal width leg closed	694 mm (27 3/8")		
Leg clearance (floor to top of legs)	165 mm (6 1/2")		
Chassis clearance (floor to bottom of chassis)	117 mm (4 7/8")		
Lift total length	1040 mm (41")		
Turning radius	1320 mm (52")		
Lift protection class	IPX4		
Hand control protection class	IPX7		
Battery	24V, 4 Ah		
Emergency stop and system failure override			
Automatic safety cut out if lowered onto an obstacle (in electric version)			
Low-friction castors, the rear two with brakes			
TRANSPORT, STORAGE AND OPERATION (APPLIES TO ALL WA	LKER MODELS, EXCEPT CHARGES)		
Temperature range	Transport: -20°C to +70°C (-4°F to +158°F) Storage: -20°C to +70°C (-4°F to +158°F) Operation: +10°C to +40°C (+50°F to +104°F)		
Relative humidity range	Transport and Storage: 10% - 80% Operation: 15% - 75%		
Atmospheric pressure range	Transport and Storage: 500 - 1100hPa Operation: 800 - 1060hPa		
Mode of operation	ED maximum 10% Maximum 1 minute ON Minimum 9 minutes OFF		
Start force	70N		
Rolling force	20N		
Push button force	<5N		
Brake force	105N		
Lever force	20N		
APPROVALS			
IEC 60601-1 AMD1	Medical Electrical Equipment - part 1: General Requirements for Basic Safety and Essential Performance		
ANSI/AAMI ES60601-1 AMD 1	Medical Electrical Equipment - part 1: General Requirements for Basic Safety and Essential Performance		
CAN/CSA C22.2 No. 60601 1:14	Medical Electrical Equipment - part 1: General Requirements for Basic Safety and Essential Performance		
ISO 10535	Hoists for the transfer of disabled persons - Requirements and test methods		
RECYCLING (THE DEVICE SHOULD BE RECYCLED ACCORDING TO NATIONAL REGULATIONS)			
Battery	Sealed lead-acid. Recyclable Not for disposal. Environment danger		
Package	Wood and corrugated cardboard, recyclable		
The Lift and Charger	Electric, steel and plastic parts shall be separated and recycled according to \ensuremath{WEEE}		





MOD	EL & COUNTRY/REGION:
0	Hydraulic for World wide
1	Electric for Europe
2	Electric for United Kingdom
3	Electric for North America
4	Electric for Australia

General Note: Product and accessories availability may vary depending on your region.

MOST COMMON SPARE PARTS AND ACCESSORIES

	ARTICLE #	DESCRIPTION
1	8560008	Handset
2	NDA0100-3	Battery
3	8361665-031	Support strap, grey (2 pieces)
4	8547063	Castors kit straight treering - 2 wheels 125 mm (4.92")
5	8547062	Castors kit with brake - 2 wheels 125 mm (4.92")
	S8662105-03	Safety belt
	8341700-04	Padding for safety belt
	NDA8200-INT	Wall-mounted charger with plugs

This list represents the most frequently sold spare parts and/ or accessories. For a complete list, refer to the product parts list.



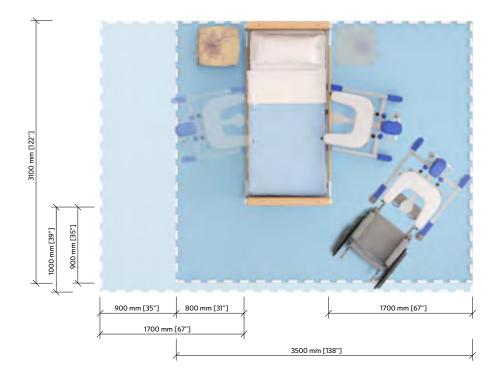








SPACE REQUIREMENTS



For more information about Space requirement, consult the Arjo Guide for Architects and Planners website.






- Blue area shows the minimum working area required for the staff to be able to use the floor lift in an ergonomic way from one side.
- Light blue area shows required extension of working area to facilitate activities from either side to provide adequate access for the patient, floor lift and assisting carer.



Floor lifts







Maxi Move®

Maxi Move floor lift is designed to enable a single caregiver to manage demanding everyday patient or resident transfer and repositioning tasks. It is a versatile solution that can be adapted using a variety of spreader bars to accommodate patient transfer needs.

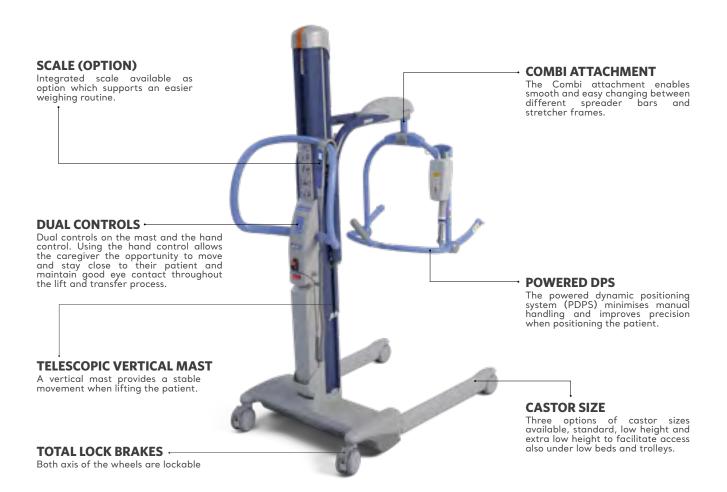
ARJO MOBILITY GALLERY



D. Unable to weight bear through feet. Is able to sit if well supported.
 E. Difficulty maintaining sitting hence might remain lying/partially lying in bed.
 Please contact Arjo for further information.









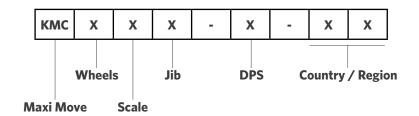




PRODUCT INFORMATION

Maximum safe working load if equipped with extended jib 130 kg (287 lbs) Maximum safe working load if equipped with extended jib 130 kg (287 lbs) Maximum lifting height 1575 mm (62°) Maximum lifting height 225 mm (62)* Minimum lifting height 225 mm (62)* Minimum lifting height 1400 mm (55 l/4") External with legs closed 718 mm (28 l/4") External with leg closed 150 mm (47 l/8") Internal width leg open 100 mm (47 l/8") Internal width leg open 1074 mm (42 l/4") Is separate (floor to top of legs) 1074 mm (42 l/4") Is separate (floor to top of legs) 1074 mm (42 l/4") Is separate (floor to bottom of chassis) 25 mm (7 (64 s low castor)) Is mm (64") (14 s low castor) Is mm (64") (14 s low cas	GENERAL	
Lift weight (with spreader bar and battery) Maximum lifting height 1575 mm (62") Minimum total storage height Lifting stroke 1350 mm (53 1/8") Minimum total storage height External width legs closed 778 mm (28 1/4") External width legs closed External width legs closed 578 mm (28 1/4") Leg clearance (floor to top of legs) Leg clearance (floor to top of legs) Leg clearance (floor to top of legs) Leg clearance (floor to bottom of chassis) 157 mm (7 ½" (64 6, low castor)) 157 mm (7 ½" (64 6, low castor)) 157 mm (7 ½" (64 7 1 1 1 1 1 1 1 1 1 1 1 1 1 1 1 1 1 1	Maximum safe working load	227 kg (500 lbs)
Maximum lifting height 1575 mm (62") Minimum lifting height 225 mm (8 3/4") Lifting stroke 1350 mm (83 1/8") Minimum lotal storage height 1402 mm (28 1/4") External width legs closed 718 mm (28 1/4") External width legs open 1906 mm (71 1/8") Lifternal width leg open 1006 mm (27 1/4") Lift leg clearance (floor to top of legs) 578 mm (22 3/4") Lift length 155 mm (4 1%") Lift length 185 mm (4 1%") Lift length 186 mm (47") Lift length 186 mm (47") Lift length 197 mm (4" (60 vc astor)) Sy mm (2 3" (4 1 1 1 1 1 1 1 1 1 1 1 1 1 1 1 1 1 1	Maximum safe working load if equipped with extended jib	130 kg (287 lbs)
Minimum lifting height 225 mm (8 3/4") Lifting stroke 1350 mm (83 1/8") Minimum total storage height 1402 mm (85 1/4") External width legs closed 718 mm (28 1/4") External width legs copen 1196 mm (47 1/8") Internal width leg closed 178 mm (22 3/4") Internal width leg copen 1074 mm (42 1/4") Leg clearance (floor to top of legs) 115 mm (4 1/4" (std)) Lift leg clearance (floor to bottom of chassis) 115 mm (4 1/4" (std)) Lift length 115 mm (4 1/4" (std)) Lift length 118 mm (44" (std)) Lift protection class 119X4 Lift protection class 119X4 Lift protection class 119X4 Lift protection castors, the rear two with brakes Lift protection castors, the rear two with brakes Lift protection castors, the rear two with brakes Lift protection class IPX4 Lift protection	Lift weight (with spreader bar and battery)	70 kg (154 lbs)
Minimum lifting height 225 mm (8 3/4") Lifting stroke 1350 mm (83 1/8") Minimum total storage height 1402 mm (85 1/4") External width legs closed 718 mm (28 1/4") External width legs copen 1196 mm (47 1/8") Internal width leg closed 178 mm (22 3/4") Internal width leg copen 1074 mm (42 1/4") Leg clearance (floor to top of legs) 115 mm (4 1/4" (std)) Lift leg clearance (floor to bottom of chassis) 115 mm (4 1/4" (std)) Lift length 115 mm (4 1/4" (std)) Lift length 118 mm (44" (std)) Lift protection class 119X4 Lift protection class 119X4 Lift protection class 119X4 Lift protection castors, the rear two with brakes Lift protection castors, the rear two with brakes Lift protection castors, the rear two with brakes Lift protection class IPX4 Lift protection		
Minimum total storage height		
Minimum total storage height External width legs closed 718 mm (281/4") External width legs copen Internal width leg closed 578 mm (23/4") Internal width leg open Internal width leg characterial width leg open Internal width leg characterial width leg cast leg open Internal width leg characterial width leg		
External width legs obsed External width legs open 1196 mm (47 1/8") Internal width leg open 1074 mm (42 1/4") Leg clearance (floor to top of legs) Chassis clearance (floor to bottom of chassis) Chassis clearance (floor to bottom of chassis) Chassis clearance (floor to bottom of chassis) External width leg open Chassis clearance (floor to bottom of chassis) External width leg open Chassis clearance (floor to bottom of chassis) External width leg open Chassis clearance (floor to bottom of chassis) External width leg open Chassis clearance (floor to bottom of chassis) External width leg open Chassis clearance (floor to bottom of chassis) External width leg open Chassis clearance (floor to bottom of chassis) External width leg open Chassis clearance (floor to bottom of chassis) External width leg open Chassis clearance (floor to bottom of chassis) External width leg open Chassis clearance (floor to bottom of chassis) External width leg open Chassis clearance (floor to bottom of chassis) External width leg open Chassis clearance (floor to bottom of chassis) External width leg open Chassis clearance (floor to bottom of chassis) External width leg open Chassis clearance (floor to bottom of chassis) External width leg open External width leg open Chassis clearance (floor to bottom of chassis) External width leg open External width leg observed (floor to bottom of chassis) External width leg open External width leg observed width and the clear of the clear		
External width leg closed 578 mm (22 3/4") Internal width leg closed 1074 mm (42 1/4") Leg clearance (floor to top of legs) Chassis clearance (floor to bottom of chassis) Lift length 118 mm (44") Turning diameter 1122 mm (48") Lift protection class IPX7 Battery 24V, 4 Ah Battery and system failure override Automatic saftety cut-out if lowered onto an obstacle Lift protection class IPX7 Battery and control protection class IPX7 Battery charge indicator Service meter - displays the total usage of time (hours) Emergency stop and system failure override Automatic saftety cut-out if lowered onto an obstacle Low friction castors, the rear two with brakes Lift protection class IPX7 Battery charge indicator Service meter - displays remaining power and indicates when the battery needs rechanging Emergency stop and system failure override Automatic saftety cut-out if lowered onto an obstacle Lift protection class IPX7 Battery charge indicator FIX7 Service meter - displays the total usage of time (hours) Emergency stop and system failure override Automatic saftety cut-out if lowered onto an obstacle Lift protection class IPX7 Emergency stop and system failure override Automatic saftety cut-out if lowered onto an obstacle Low Friction CASTORS, THE REAR TWO WITH BRAKES Mast-mounted second control panel Emergency stopping device (red button) Automatic saftey cut-out if lowered onto an obstacle Low Friction CASTORS, THE REAR TWO WITH BRAKES Mast-mounted second control panel Emergency stopping device (red button) Automatic saftey cut-out if lowered onto an obstacle Low Friction CASTORS, THE REAR TWO WITH BRAKES Mast-mounted second control panel Emergency stopping device (red button) Automatic saftey cut-out if lowered onto an obstacle Low Friction CASTORS, THE REAR TWO WITH BRAKES Mast-mounted second control panel Emergency stopping de		
Internal width leg closed Internal width leg open Internal width leg		
Internal width leg open 1074 mm (42 1/4") Leg clearance (floor to top of legs) 115 mm (4 1/4" (stdd) 101 mm (4" (low castor)) 57 mm (2" 4" (extra low)) Lift ength 118 mm (44") Lift ength 118 mm (44") Lift ength 118 mm (44") Lift protection class IPX4 Hand control protection class IPX7 Battery charge indicator Service meter - displays the total usage of time (hours) Lift protection castors, the rear two with brakes LIFT LENGTH 1118 MM 44 IN Turning diameter 1222 mm 48 in Lift protection class IPX4 Battery charge indicator Battery charge indicator The handset displays remaining power and indicates when the battery needs recharging Lift protection class IPX4 Battery charge indicator BYX7 BATTERY 24.4 AH Battery charge indicator BYX7 BATTERY 24.4 AH Battery charge indicator BYX7 BATTERY 24.4 AH Battery charge indicator IPX7 Service meter - displays the total usage of time (hours) BATTERY 24.4 AH Battery charge indicator IPX7 BATTERY 24.5 A H Battery charge indicator IPX7 Service meter - displays the total usage of time (hours) - Raising and lowering of the lift - Opening and closing of chassis legs - Powered DPS Emergency stop and system failure override Automatic saftety cut-out if lowered onto an obstacle LOW FRICTION CASTORS, THE REARTWO WITH BRAKES Mast-mounted second control panel Emergency stopping device (red button) Automatic saftety cut-out To prevent raising excess weight In case of control handset (Julia switch malfunctioning, with a resident/ power user) BAUTOMACHICHION (ADDITIONAL) Automatic stop function Automatic stop function Low Friction specified on the handset Commission of the integrated on the handset Automatic stop function Low Friction specified on the handset Automatic stop function Low Friction specified on the handset Low Friction specifi		
Leg clearance (floor to top of legs) 115 mm (4 ½" (std or) 175 mm (2 ½" (extar low)) 175 mm (3 ½" (extar low)) 175 mm (3 ½" (extar low)) 175 mm (4 ½") 17		
Lift length 118 mm (34" (extra low)) Lift length 118 mm (44") Turning diameter 1222 mm (48") Lift protection class IPX4 Hand control protection class IPX7 Battery 24V, 4 Ah Battery 24V, 4 Ah Battery and system failure override Automatic saftety cut-out if lowered onto an obstacle Lift protection class IPX7 Battery Hand control protection class IPX7 Battery Also and system failure override Automatic saftety cut-out if lowered onto an obstacle Lift protection class IPX7 Battery Hand control protection class IPX7 Battery Hand control protection class IPX7 Battery Also and system failure override Automatic saftety cut-out if lowered onto an obstacle Lift protection class IPX7 Battery 24V, 4 AH Battery charge indicator IPX7 Battery 24V, 4 AH Battery charge indicator IPX7 Emergency stop and system failure override Apower-saving feature which places the machine in "sleep mode" when not used for a short time Lift protection class IPX7 Automatic saftety cut-out if lowered onto an obstacle Proposer level Actuator usage of the lift opening and closing of chassis legs on the short time Charge IPX7 Automatic saftety cut-out if lowered onto an obstacle Proposer level Actuator usage of the lift opening and closing of chassis legs on the short time Charge IPX7 Automatic saftety cut-out if lowered onto an obstacle Proposer level Actuator usage of the lift opening and closing of chassis legs on the short time Charge IPX7 Automatic saftety cut-out if lowered onto an obstacle Proposer level Actuator usage of the lift in the short time Charge IPX7 Automatic saftety cut-out if lowered onto an obstacle Proposer level Actuator usage of the lift in the short time Charge IPX7 Buttery charge indicator IPX7 Buttery charge indicator IPX7 Automatic saftety cut-out if lowered onto an obstacle IPX7 Buttery charge indicator IPX7 Automatic saftety cut-out if lowered onto an obstacle IPX7 Buttery charge indicator IPX7 Buttery charge indicator IPX7 Buttery charge indicator IPX7 Appears a special protection in th	<u>, </u>	115 mm (4 ½" (std)) 101 mm (4" (low castor))
Turning diameter 1222 mm (48") Hand control protection class IPX7 Battery 24V, 4 Ah Battery charge indicator Service meter - displays the total usage of time (hours) Emergency stop and system failure override Automatic saftety cut-out if lowered onto an obstacle Low friction castors, the rear two with brakes LIFT LENGTH 118 MM 44 IN Turning diameter 1222 mm 48 in 24 V, 5.5 Ah sealed lead acid Lift protection class IPX4 The handset displays remaining power and indicates when the battery needs recharging Hand control protection class IPX7 BATTERY 24V, 4 AH Battery charge indicator IPX7 Service meter - displays the total usage of time (hours) Powered onto an obstacle Lift protection class IPX4 The handset displays remaining power and indicates when the battery needs recharging Hand control protection class IPX7 BATTERY 24V, 4 AH Battery charge indicator IPX7 Service meter - displays the total usage of time (hours) Powered DPS Emergency stop and system failure override Apower-saving feature which places the machine in "sleep mode" when not used for a short time Automatic safety cut-out if lowered onto an obstacle Powered DPS Mast-mounted second control panel Will function, even if the handset cable has been unplugged Emergency stopping device (red button) Stop all electric functions Automatic safety cut-out In case of control handset/dual switch malfunctioning, with a resident/ patient still supported by the sling, the lowering process can be continued Automatic stop function Charge Indicate with the handset on the handset Compliant with Control on the handset Cany(CSA CZ2, 22, NO.6011-IN 90, IEC 60601-I, UL 60601-I-2, UL 601-I-2, UL	Chassis clearance (floor to bottom of chassis)	
Lift protection class IPX4 Hand control protection class IPX7 Battery 24V, 4 Ah Battery charge indicator Emergency stop and system failure override Lift protection class IPX4 Hand control protection class gives the total usage of time (hours) Emergency stop and system failure override Automatic saftety cut-out if lowered onto an obstacle Low friction castors, the rear two with brakes Lift LENGTH 1118 MM 44 IN Lift protection class IPX4 Hand control protection class IPX7 BATTERY 24V, 4 AH Battery charge indicator Service meter - displays the total usage of time (hours) Emergency stop and system failure override Automatic saftety cut-out if lowered onto an obstacle Automatic saftety cut-out if lowered onto an obstacle Low Friction Castors, the REARTWO WITH BRAKES Mast-mounted second control panel Emergency stopping device (red button) Automatic safety cut-out To prevent raising excess weight In case of control handset/dual switch malfunctioning, with a resident/ patient still supported by the sling, the lowering process can be continued Automatic stop function Automatic stop function Hour meter Canvellate with CAN/CSA C222 NO.6011-IN 90, IEC 60601-1, UL 60601-1-2, UL 2601-1-1, UL 2	Lift length	118 mm (44")
Battery 24V, 4 Ah Battery charge indicator Service meter - displays the total usage of time (hours) Emergency stop and system failure override Automatic saftely cut-out if lowered onto an obstacle Lift protection class IPX4 Battery 24V, 5.5 Ah sealed lead acid Lift protection class IPX4 The handset displays remaining power and indicates when the battery needs recharging BATTERY 24V, 4. AH Battery charge indicator Service meter - displays the total usage of time (hours) Emergency stop and system failure override Automatic saftely cut-out if lowered onto an obstacle Lift protection class IPX4 The handset displays remaining power and indicates when the battery needs recharging BATTERY 24V, 4. AH Battery charge indicator IPX7 Service meter - displays the total usage of time (hours) Powered DPS Emergency stop and system failure override A power-saving feature which places the machine in "sleep mode" when not used for a short time when not used for a short time Automatic saftety cut-out if lowered onto an obstacle LOW FRICTION CASTORS, THE REAR TWO WITH BRAKES Mast-mounted second control panel Emergency stopping device (red button) Stop all electric functions Automatic safety cut-out To prevent raising excess weight In case of control handset /dual switch malfunctioning, with a resident/ patient still supported by the sling, the lowering process can be continued Automatic stop function Automatic stop function Integrated on the handset CAN/CSA C22.2 NO.6011-IN 90, IEC 60601-1, UL 60601-1-2, UL 2601-1-10 CAN/CSA C22.2 NO.6011-IN 90, IEC 60601-1, UL 60601-1-2, UL 2601-1-10 CAN/CSA C22.2 NO.6011-IN 90, IEC 60601-1, UL 60601-1-2, UL 2601-1-10 CAN/CSA C22.2 NO.6011-IN 90, IEC 60601-1, UL 60601-1-2, UL 2601-1-10 CAN/CSA C22.2 NO.6011-IN 90, IEC 60601-1, UL 60601-1-2, UL 2601-1-10 CAN/CSA C22.2 NO.6011-IN 90, IEC 60601-1, UL 60601-1-2, UL 2601-1-10 CAN/CSA C22.2 NO.6011-IN 90, IEC 60601-1-1, UL 60601-1-2, UL 2601-1-10 CAN/CSA C22.2 NO.6011-IN 90, IEC 60601-1-1, UL 60601-1-2, UL 2601-1-10 CAN/	Turning diameter	1222 mm (48")
Battery charge indicator Service meter - displays the total usage of time (hours) Emergency stop and system failure override Automatic saftety cut-out if lowered onto an obstacle Low friction castors, the rear two with brakes LIFT LENGTH 1118 MM 44 IN Turning diameter 1222 mm 48 in 24 V, 5.5 Ah sealed lead acid Lift protection class IPX4 Hand control protection class IPX7 BATTERY 24V, 4 AH Battery charge indicator Service meter - displays the total usage of time (hours) PAPER 1985 Service meter - displays the total usage of time (hours) PAPER 24V, 4 AH Battery charge indicator IPX7 Service meter - displays the total usage of time (hours) Popening and closing of chassis legs Powered DPS Emergency stop and system failure override Automatic saftety cut-out if lowered onto an obstacle PRESIDENT 1985 Automatic saftety cut-out if lowered onto an obstacle Will function, even if the handset cable has been unplugged Emergency stopping device (red button) Automatic safety cut-out To prevent raising excess weight In case of control handset/dual switch malfunctioning, with a resident/ patient still supported by the sling, the lowering process can be continued Automatic stop function Automatic stop function Hour meter Low FRICTION CASTORS, THE REAT TWO WITH BRAKES Automatic safety cut-out Integrated on the handset Compliant with Lift protection the safety cut-out has provided by the sling, the lowering process can be continued Automatic stop function Lift protection the handset CaN/CSA C22.2 NO.6011-IN 90, IEC 60601-1, UL 60601-1-2, UL 2601-1-10 L 60601-1-1,	Lift protection class	IPX4
Battery charge indicator Service meter - displays the total usage of time (hours) Emergency stop and system failure override Automatic saftety cut-out if lowered onto an obstacle Low friction castors, the rear two with brakes LIFT LENGTH 1118 MM 44 IN Turning diameter 1222 mm 48 in Lift protection class IPX4 Hand control protection class IPX7 BATTERY 24V, 4 AH Battery charge indicator IPX7 Service meter - displays the total usage of time (hours) Powered DPS Emergency stop and system failure override Automatic saftety cut-out if lowered onto an obstacle LOW FRICTION CASTORS, THE REAR TWO WITH BRAKES Mast-mounted second control panel Emergency stopping device (red button) Automatic safety cut-out To prevent raising excess weight In case of control handset /dual switch malfunctioning, with a resident/ patient still supported by the sling, the lowering process can be continued Automatic stop function Automatic stop function Automatic stop function Automatic stop function Hour meter Composition twith CAN/CSA C222 NO.6011-IN 90, IEC 60601-1, UL 60601-1-2, UL 2601-1-10 PAR (2001-1-1) UL 60601-1-2, UL 2601-1-10 PAR (2001-1-10 PAR (2001	Hand control protection class	IPX7
Service meter - displays the total usage of time (hours) Emergency stop and system failure override Automatic saftety cut-out if lowered onto an obstacle Low friction castors, the rear two with brakes LIFT LENGTH 1118 MM 44 IN Turning diameter 1222 mm 48 in Lift protection class IPX4 The handset displays remaining power and indicates when the battery needs recharging Hand control protection class IPX7 BATTERY 24V, 4 AH Battery charge indicator IPX7 Service meter - displays the total usage of time (hours) Emergency stop and system failure override A power-saving feature which places the machine in "sleep mode" when not used for a short time Automatic saftety cut-out if lowered onto an obstacle LOW FRICTION CASTORS, THE REAR TWO WITH BRAKES Mast-mounted second control panel Emergency stopping device (red button) Automatic safety cut-out To prevent raising excess weight In case of control handset/dual switch malfunctioning, with a resident/ patient still supported by the sling, the lowering process can be continued Automatic stop function Hour meter Low FRICTION CASTORS, THE REAR TWO WITH BRAKES Automatic safety cut-out To prevent raising excess weight In case of control handset/dual switch malfunctioning, with a resident/ patient still supported by the sling, the lowering process can be continued Automatic stop function Hour meter Low FRICTION CASCORD, THE resident patient or any obstruction Hour meter Low FRICTION CASTORS, THE REAR TWO WITH BRAKES Automatic stop function Low FRICTION CASTORS, THE REAR TWO WITH BRAKES Automatic stop function Low FRICTION CASTORS, THE REAR TWO WITH BRAKES Automatic stop function Low FRICTION CASTORS, THE REAR TWO WITH BRAKES Low FRICTION CASTORS, THE REAR TWO WITH BRAKES Automatic stop function Low FRICTION CASTORS, THE REAR TWO WITH BRAKES Automatic stop function Low FRICTION CASTORS, THE REAR TWO WITH BRAKES Low FRICTION CASTORS, THE REAR TWO WITH BRAKES Low FRICTION CASTORS, THE REAR TWO WITH BRAKES Low FRICTION CASTORS, THE REAR TW	Battery	24V, 4 Ah
Emergency stop and system failure override Automatic saftety cut-out if lowered onto an obstacle Low friction castors, the rear two with brakes LIFT LENGTH 1118 MM 44 IN Turning diameter 1222 mm 48 in 24 V, 5.5 Ah sealed lead acid Lift protection class IPX4 The handset displays remaining power and indicates when the battery needs recharging Hand control protection class IPX7 BATTERY 24V, 4 AH Battery charge indicator IPX7 Service meter - displays the total usage of time (hours) Power and system failure override Appear on tused for a short time Automatic saftety cut-out if lowered onto an obstacle Resident/patient weight (in either kg or lbs) - On-board battery power level - Actuator usage LOW FRICTION CASTORS, THE REAR TWO WITH BRAKES Mast-mounted second control panel Emergency stopping device (red button) Stop all electric functions Automatic safety cut-out To prevent raising excess weight In case of control handset/dual switch malfunctioning, with a resident/ patient still supported by the sling, the lowering process can be continued Automatic stop function Hour meter Integrated on the handset Compliant with CAN/CSA C22.2 NO.6011-IN 90, IEC 60601-1, UL 60601-1-2, UL 2601-	Battery charge indicator	
Automatic saftety cut-out if lowered onto an obstacle Low friction castors, the rear two with brakes LIFT LENGTH 1118 MM 44 IN Turning diameter 1222 mm 48 in Lift protection class IPX4 Hand control protection class IPX7 BATTERY 24V, 4 AH Battery charge indicator IPX7 Service meter - displays the total usage of time (hours) Emergency stop and system failure override Automatic saftety cut-out if lowered onto an obstacle LOW FRICTION CASTORS, THE REAR TWO WITH BRAKES Mast-mounted second control panel Emergency stopping device (red button) Automatic safety cut-out To prevent raising excess weight In case of control handset/dual switch malfunctioning, with a residently patient still supported by the sling, the lowering process can be continued Automatic stop function Hour meter Integrated on the handset CAN/CSA C22.2 NO.6011-IN 90, IEC 60601-1, UL 60601-1-2, UL 2601-	Service meter - displays the total usage of time (hours)	
Low friction castors, the rear two with brakes LIFT LENGTH 1118 MM 44 IN Turning diameter 1222 mm 48 in 24 V, 5.5 Ah sealed lead acid The handset displays remaining power and indicates when the battery needs recharging Hand control protection class IPX4 Hand control protection class IPX7 BATTERY 24V, 4 AH Battery charge indicator IPX7 Service meter - displays the total usage of time (hours) Power of PS Emergency stop and system failure override A power-saving feature which places the machine in "sleep mode" when not used for a short time Automatic saftety cut-out if lowered onto an obstacle LOW FRICTION CASTORS, THE REAR TWO WITH BRAKES Mast-mounted second control panel Emergency stopping device (red button) Automatic safety cut-out To prevent raising excess weight In case of control handset/dual switch malfunctioning, with a resident/ patient still supported by the sling, the lowering process can be continued Automatic stop function Hour meter Integrated on the handset CAN/CSA C22.2 NO.6011-IN 90, IEC 60601-1, UL 60601-1-2, UL 2601-	Emergency stop and system failure override	
LIFT LENGTH 1118 MM 44 IN Turning diameter 1222 mm 48 in 24 V, 5.5 Ah sealed lead acid The handset displays remaining power and indicates when the battery needs recharging Hand control protection class IPX7 BATTERY 24V, 4 AH Battery charge indicator IPX7 Service meter - displays the total usage of time (hours) Popening and closing of chassis legs Powered DPS Emergency stop and system failure override Apower-saving feature which places the machine in "sleep mode" when not used for a short time Automatic saftety cut-out if lowered onto an obstacle Popening and closing of chassis legs Power above time (hours) Popening and closing of chassis legs Power and IPX7 Emergency stop and system failure override Apower-saving feature which places the machine in "sleep mode" when not used for a short time Popening time (hours) Popening and closing of chassis legs Power and IPX7 Automatic saftety cut-out if lowered onto an obstacle Popening the place of the machine in "sleep mode" when not used for a short time Will function, a series (in either kg or lbs) Popening the power level Popening the power level Popening the power level Popening to the handset cable has been unplugged Popening device (red button) Popening device (red button) Popening device (red button) Popening the power and indicates when the battery power level Popening the handset power level Popening the power power level Popening to Popening the power power level Popening the power power level Popening the power power leve	Automatic saftety cut-out if lowered onto an obstacle	
Turning diameter 1222 mm 48 in 24 V, 5.5 Ah sealed lead acid The handset displays remaining power and indicates when the battery needs recharging Hand control protection class IPX7 BATTERY 24V, 4 AH Battery charge indicator IPX7 Service meter - displays the total usage of time (hours) Page of time (hours) Emergency stop and system failure override A power-saving feature which places the machine in "sleep mode" when not used for a short time Automatic saftety cut-out if lowered onto an obstacle LOW FRICTION CASTORS, THE REAR TWO WITH BRAKES Mast-mounted second control panel Emergency stopping device (red button) Automatic safety cut-out To prevent raising excess weight System failure lower override Automatic safety cut-out To avoid lowering jib or spreader bar on the resident/ patient or any obstruction Hour meter Integrated on the handset CAN/CSA C22.2 NO.6011-IN 90, IEC 60601-1, UL 60601-1-2, UL 2601-	Low friction castors, the rear two with brakes	
Lift protection class IPX4 The handset displays remaining power and indicates when the battery needs recharging Hand control protection class IPX7 BATTERY 24V, 4 AH Battery charge indicator Service meter - displays the total usage of time (hours) Passing and lowering of the lift Opening and closing of chassis legs Powered DPS Emergency stop and system failure override A power-saving feature which places the machine in "sleep mode" when not used for a short time Resident/patient weight (in either kg or lbs) On-board battery power level Actuator usage LOW FRICTION CASTORS, THE REAR TWO WITH BRAKES Mast-mounted second control panel Emergency stopping device (red button) Automatic safety cut-out To prevent raising excess weight In case of control handset/dual switch malfunctioning, with a resident/ patient still supported by the sling, the lowering process can be continued Automatic stop function Hour meter Integrated on the handset CAN/CSA C22.2 NO.6011-IN 90, IEC 60601-1, UL 60601-1-2, UL 2601-	LIFT LENGTH 1118 MM 44 IN	
Hand control protection class IPX7 BATTERY 24V, 4 AH Battery charge indicator Service meter - displays the total usage of time (hours) Emergency stop and system failure override Automatic saftety cut-out if lowered onto an obstacle Emergency stop and system failure override Automatic saftety cut-out if lowered onto an obstacle LOW FRICTION CASTORS, THE REAR TWO WITH BRAKES Mast-mounted second control panel Emergency stopping device (red button) Automatic saftety cut-out To prevent raising excess weight In case of control handset/dual switch malfunctioning, with a resident/ patient still supported by the sling, the lowering process can be continued Automatic stop function Hour meter Integrated on the handset CAN/CSA C22.2 NO.6011-IN 90, IEC 60601-1, UL 60601-1-2, UL 2601-2000 A can be control by the sling of the lift Passing and lowering of the lift Passing an	Turning diameter 1222 mm 48 in	24 V, 5.5 Ah sealed lead acid
Battery 24V, 4 AH Battery charge indicator Service meter - displays the total usage of time (hours) Emergency stop and system failure override A power-saving feature which places the machine in "sleep mode" when not used for a short time Automatic saftety cut-out if lowered onto an obstacle LOW FRICTION CASTORS, THE REAR TWO WITH BRAKES Mast-mounted second control panel Emergency stopping device (red button) Automatic safety cut-out To prevent raising excess weight System failure lower override Automatic stop function Automatic stop function To avoid lowering jib or spreader bar on the resident/ patient or any obstruction Hour meter Integrated on the handset CAN/CSA C22.2 NO.6011-IN 90, IEC 60601-1, UL 60601-1-2, UL 2601-	Lift protection class IPX4	
Battery charge indicator Service meter - displays the total usage of time (hours) - Raising and lowering of the lift - Opening and closing of chassis legs - Powered DPS Emergency stop and system failure override A power-saving feature which places the machine in "sleep mode" when to used for a short time Automatic saftety cut-out if lowered onto an obstacle - Resident/patient weight (in either kg or lbs) - On-board battery power level - Actuator usage LOW FRICTION CASTORS, THE REAR TWO WITH BRAKES Mast-mounted second control panel Emergency stopping device (red button) Automatic safety cut-out To prevent raising excess weight In case of control handset/dual switch malfunctioning, with a resident/ patient still supported by the sling, the lowering process can be continued Automatic stop function To avoid lowering jib or spreader bar on the resident/ patient or any obstruction Hour meter Integrated on the handset CAN/CSA C22.2 NO.6011-IN 90, IEC 60601-1, UL 60601-1-2, UL 2601-	Hand control protection class IPX7	
Raising and lowering of the lift Opening and closing of chassis legs Powered DPS Emergency stop and system failure override A power-saving feature which places the machine in "sleep mode" when not used for a short time Automatic saftety cut-out if lowered onto an obstacle On-board battery power level Actuator usage LOW FRICTION CASTORS, THE REAR TWO WITH BRAKES Mast-mounted second control panel Emergency stopping device (red button) Stop all electric functions Automatic safety cut-out To prevent raising excess weight In case of control handset/dual switch malfunctioning, with a resident/ patient still supported by the sling, the lowering process can be continued Automatic stop function To avoid lowering jib or spreader bar on the resident/ patient or any obstruction Hour meter Integrated on the handset CAN/CSA C22.2 NO.6011-IN 90, IEC 60601-1, UL 60601-1-2, UL 2601-	BATTERY 24V, 4 AH	
Service meter - displays the total usage of time (hours) • Opening and closing of chassis legs • Powered DPS Emergency stop and system failure override A power-saving feature which places the machine in "sleep mode" when not used for a short time Automatic saftety cut-out if lowered onto an obstacle • Resident/patient weight (in either kg or lbs) • On-board battery power level • Actuator usage LOW FRICTION CASTORS, THE REAR TWO WITH BRAKES Mast-mounted second control panel Emergency stopping device (red button) Stop all electric functions Automatic safety cut-out To prevent raising excess weight In case of control handset/dual switch malfunctioning, with a resident/ patient still supported by the sling, the lowering process can be continued Automatic stop function To avoid lowering jib or spreader bar on the resident/ patient or any obstruction Hour meter Integrated on the handset CAN/CSA C22.2 NO.6011-IN 90, IEC 60601-1, UL 60601-1-2, UL 2601-	Battery charge indicator	IPX7
Automatic saftety cut-out if lowered onto an obstacle *Resident/patient weight (in either kg or lbs) *On-board battery power level *Actuator usage *LOW FRICTION CASTORS, THE REAR TWO WITH BRAKES *Mast-mounted second control panel *Emergency stopping device (red button) *Automatic safety cut-out *To prevent raising excess weight *In case of control handset/dual switch malfunctioning, with a resident/ patient still supported by the sling, the lowering process can be continued *Automatic stop function *Automatic stop function *Automatic stop function *To avoid lowering jib or spreader bar on the resident/ patient or any obstruction *Hour meter *Compliant with *CAN/CSA C22.2 NO.6011-IN 90, IEC 60601-1, UL 60601-1-2, UL 2601-	Service meter - displays the total usage of time (hours)	Opening and closing of chassis legs
Automatic saftety cut-out if lowered onto an obstacle On-board battery power level Actuator usage LOW FRICTION CASTORS, THE REAR TWO WITH BRAKES Mast-mounted second control panel Emergency stopping device (red button) Automatic safety cut-out To prevent raising excess weight In case of control handset/dual switch malfunctioning, with a resident/ patient still supported by the sling, the lowering process can be continued Automatic stop function To avoid lowering jib or spreader bar on the resident/ patient or any obstruction Hour meter Integrated on the handset CAN/CSA C22.2 NO.6011-IN 90, IEC 60601-1, UL 60601-1-2, UL 2601-	Emergency stop and system failure override	A power-saving feature which places the machine in "sleep mode" when not used for a short time
Mast-mounted second control panel Emergency stopping device (red button) Automatic safety cut-out System failure lower override Automatic stop function Automatic stop function To avoid lowering jib or spreader bar on the resident/ patient or any obstruction Hour meter Compliant with Will function, even if the handset cable has been unplugged Stop all electric functions To prevent raising excess weight In case of control handset/dual switch malfunctioning, with a resident/ patient still supported by the sling, the lowering process can be continued To avoid lowering jib or spreader bar on the resident/ patient or any obstruction Hour meter CAN/CSA C22.2 NO.6011-IN 90, IEC 60601-1, UL 60601-1-2, UL 2601-	Automatic saftety cut-out if lowered onto an obstacle	On-board battery power level
Emergency stopping device (red button) Automatic safety cut-out To prevent raising excess weight In case of control handset/dual switch malfunctioning, with a resident/ patient still supported by the sling, the lowering process can be continued Automatic stop function To avoid lowering jib or spreader bar on the resident/ patient or any obstruction Hour meter Integrated on the handset CAN/CSA C22.2 NO.6011-IN 90, IEC 60601-1, UL 60601-1-2, UL 2601-	LOW FRICTION CASTORS, THE REAR TWO WITH BRAKES	
Automatic safety cut-out To prevent raising excess weight In case of control handset/dual switch malfunctioning, with a resident/ patient still supported by the sling, the lowering process can be continued Automatic stop function To avoid lowering jib or spreader bar on the resident/ patient or any obstruction Hour meter Integrated on the handset CAN/CSA C22.2 NO.6011-IN 90, IEC 60601-1, UL 60601-1-2, UL 2601-	Mast-mounted second control panel	Will function, even if the handset cable has been unplugged
System failure lower override In case of control handset/dual switch malfunctioning, with a resident/ patient still supported by the sling, the lowering process can be continued Automatic stop function To avoid lowering jib or spreader bar on the resident/ patient or any obstruction Hour meter Integrated on the handset CAN/CSA C22.2 NO.6011-IN 90, IEC 60601-1, UL 60601-1-2, UL 2601-	Emergency stopping device (red button)	Stop all electric functions
System failure lower override dent/ patient still supported by the sling, the lowering process can be continued Automatic stop function To avoid lowering jib or spreader bar on the resident/ patient or any obstruction Hour meter Integrated on the handset CAN/CSA C22.2 NO.6011-IN 90, IEC 60601-1, UL 60601-1-2, UL 2601-	Automatic safety cut-out	To prevent raising excess weight
Hour meter Integrated on the handset Compliant with CAN/CSA C22.2 NO.6011-IN 90, IEC 60601-1, UL 60601-1-2, UL 2601-	System failure lower override	dent/ patient still supported by the sling, the lowering process can be
Campliant with CAN/CSA C22.2 NO.6011-IN 90, IEC 60601-1, UL 60601-1-2, UL 2601-	Automatic stop function	
	Hour meter	Integrated on the handset
	Compliant with	

PRODUCT NOMENCLATURE





WH	WHEELS:			
S	Standard height wheels (Ø100mm, legs 115mm)			
L	Low height wheels (Ø86mm, legs 101mm)			
E	Extra Low height wheels (Ø49mm, legs 57mm)			

None Class III scale

JIB		
Ν	Standard Jib	
Е	Extended Jib	
DP:	S:	

Manual DPS Medium Powered DPS Medium

С

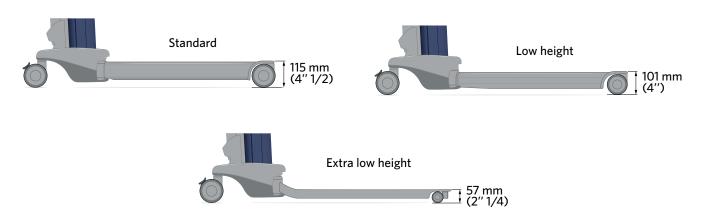
3	U	Standard scale
NTRY/REGION:	C	OUNTRY/REGIO
Central Warehouse (Bare product)	13	China
United State of America	14	Middle East
Canada	15	Portugal
Belgium	16	Norway
Switzerland	17	Czech Republi
Germany	18	Denmark
-	40	

COU	INTRY/REGION:
13	China
14	Middle East
15	Portugal
16	Norway
17	Czech Republic
18	Denmark
19	Lithuania
20	Russia
21	Turkey
22	Australia
23	New Zealand
24	Slovakia
25	Austria

COU	NTRY/REGION:
26	Hong Kong
27	Singapore
28	Japan
29	Korea
30	India
31	South Africa
32	Nigeria
33	Brazil
98	Europe
99	International
N/A	Europe + UK

General Note: Product and accessories availability may vary depending on your region.

WHEELS/LEGS OPTIONS



01 02

03

04

05

06

07

80 09

10

11

12

France

Italy

Spain

Sweden

Poland

Netherlands United Kingdom

MOST COMMON SPARE PARTS AND ACCESSORIES

ARTICLE #	DESCRIPTION
NDA8200-INT	Universal wall charger
NDA0100-20	Battery pack
700-25312	Scale for standard jib replacement kit
700-25320	Class III scale for standard jib replacement kit
700-25325	Class III scale for extended jib replacement kit
700-25335	Class III scale for standard jib upgrade kit
700-25340	Scale for standard jib upgrade kit
700-25350	Class III scale for extended jib upgrade kit
700-25301	Standard height leg replacement kit (KMCS**)
700-25300	Low height leg replacement kit (KMCL**)
700-25313	Extra Low height leg replacement kit (KMCE**)
700-00088	Front caster replacement kit -100 mm Swivel (KMCS**)
700-00089	Front caster replacement kit - 86 mm Swivel (KMCL**)
700-25110	Front caster replacement kit - 49 mm Swivel (KMCE**)
700-00094	Rear caster replacement kit
700.13700	Arjo floor lift DPS LCD handset

This list represents the most frequently sold spare parts and/or accessories. For a complete list, refer to the product parts list.

SPREADER BARS WITH COMPATIBLE SLINGS

SPREADER BAR #	SLING #	NAME	SIZE	
# 700-19326 - 2 Hooks Spreader Bar - Combi-227kg				
	AHD001	Disposable Repositioning Sling	One size	
G	MAA5000	Walking Jacket	S M L XL	
	MAA6000	Repositioning Sling	One size	
	MFA2000	Standard Loop Flites	S M L XL	
	MLA2000	LoopSling with Head Support	S M L XL	
	MLAAS2000	LoopSling H/S All Day Solid	S M L XL	
	MLA3000	Low-back Quick Sling	S M L XL	
	MLA4060	LoopSling Bath Headsupp.	S M L XL	
	MLA7000	Hammock Amputee Sling H/S	S M L XL	
#700-19303 - Loop Medium Co	mbi Spreader Bar			
-	AHD001	Disposable Repositioning Sling	One size	
	MAA5000	Walking Jacket	S M L XL	
al II.	MAA6000	Repositioning Sling	One size	
90	MFA2000	Standard Loop Flites	S M L XL	
	MLA2000	LoopSling with Head Support	S M L XL	
	MLAAS2000	LoopSling H/S All Day Solid	S M L XL	
	MLA3000	Low-back Quick Sling	S M L XL	
	MLA4031	Loop Toilet with Headsupp.	S M L XL	
	MLA4060	LoopSling Bath Headsupp.	S M L XL	
	MLA4531	Loop Toilet w/o Headsupp.	S M L XL	
	MLA7000	Hammock Amputee Sling H/S	S M L XL	

			AUT I
SPREADER BAR # # 700-19331 - 4 Hooks Spreade	SLING #	NAME 7kg	SIZE
# 700-17331 - 4 1100ks Spreade	MFA2000	Standard Loop Flites	M L XL
	MLA2000	LoopSling with Head Support	MLXL
	MLAAS2000	LoopSling H/S All Day Solid	M L XL
0	MLA3000	Low-back Quick Sling	MLXL
-	MLA4031	Loop Toilet with Headsupp.	M L XL
	MLA4060	Loop Tollet with Headsupp. LoopSling Bath Headsupp.	
	MLA4531		
		Loop Toilet w/o Headsupp.	
#700-19301-BOX - DPS Manua	MLA7000	Hammock Amputee Sling H/S	M L XL
#700-17301-BOX - BI 3 Manac	MAA2000M	Sling 4pt Std Unpadded	XS S
	MAA2040M	4pt All Day Unpadded Sling	S
VI I	MAA2050M	4pt All Day Double Amputee	S
4	MAA2070M	4pt All Day Mesh Sling	S
	MAA2080M	4pt All Day Double Amputee	S
	MAA2090M	Amputee Sling	XS S
	MAA4000M	Sling 4pt Std Padded	XS S
	MAA4000M MAA4020M	4pt Padd Pediatric Sling	(XXS) XS) S
			XS S
	MAA4031M	4pt Toilet Sling Headsupp	
	MAA4060M	Sling 4pt Mesh	XS S
	MAA4061M	4pt Padded Mesh Sling	xs s
	MAA4100M	Padded Sling Extended Leg	S
#700-19306-BOX - Manual Me	MFA1000M	Standard Clip Flites	S
#700-19300-BOX - Manual Me	MAA2000M	Sling 4pt Std Unpadded	S M L
	MAA2040M	4pt All Day Unpadded Sling	SMIL
<u> </u>	MAA2050M	4pt All Day Double Amputee	SMLL
6	MAA2070M	4pt All Day Mesh Sling	S M L LL
	MAA2080M	4pt All Day Double Amputee	SML
	MAA2090M	Amputee Sling	S M L
	MAA2091M	4pt Double Amp with Comm	M
	MAA4000M	Sling 4pt Std Padded	
	MAA4020M	4pt Padd Pediatric Sling	S
		4pt Toilet Sling Headsupp	SMLL
	MAA4031M MAA4040M	4pt Padded hook and loop	M
	MAA4050M	4pt Comfort Deluxe Padded	
	MAA4060M	Sling 4pt Mesh	
	MAA4061M	4pt Padded Mesh Sling	
	MAA4070M	4pt R.Leg Amputee Padded	MLU
	MAA4080M	4pt L.Leg Amputee Padded	MEDIE
	MAA4100M	Padded Sling Extended Leg	SMLL
	MAA4160M	Sling 4pt Mesh +10cm	
	MAA7090M	4pt Mesh Double Amputee	ML
	MFA1000M	Standard Clip Flites	S M L LL

SPREADER BAR #	SLING #	NAME	SIZE
#700-19311-BOX - DPS Powere			JILL
_	MAA2000M	Sling 4pt Std Unpadded	S M L LL XL
	MAA2040M	4pt All Day Unpadded Sling	S M L LL XL
	MAA2050M	4pt All Day Double Amputee	S M L LL XL
	MAA2070M	4pt All Day Mesh Sling	S M L LL XL
	MAA2080M	4pt All Day Double Amputee	S M L LL
	MAA2090M	Amputee Sling	S M L LL XL
	MAA2091M	4pt Double Amp with Comm	M L XL
	MAA4000M	Sling 4pt Std Padded	S M L LL XL
	MAA4020M	4pt Padd Pediatric Sling	S
	MAA4031M	4pt Toilet Sling Headsupp	S M L LL XL
	MAA4040M	4pt Padded hook and loop	M L XL
	MAA4050M	4pt Comfort Deluxe Padded	S M L LL XL
	MAA4060M	Sling 4pt Mesh	S M L LL XL
	MAA4061M	4pt Padded Mesh Sling	S M L LL XL
	MAA4070M	4pt R.Leg Amputee Padded	M L LL XL
	MAA4080M	4pt L.Leg Amputee Padded	M L LL XL
	MAA4100M	Padded Sling Extended Leg	M L LL XL
	MAA4160M	Sling 4pt Mesh +10cm	M L LL XL
	MAA7090M	4pt Mesh Double Amputee	M L XL
	MFA1000M	Standard Clip Flites	S M L LL XL
#700-19316-BOX - Power DPS	Large Combi 227k	g	
_	MAA2000M	Sling 4pt Std Unpadded	L LL XL XXL
	MAA2040M	4pt All Day Unpadded Sling	LLLXL
1	MAA2050M	4pt All Day Double Amputee	LLLXL
	MAA2070M	4pt All Day Mesh Sling	LLXL
	MAA2080M	4pt All Day Double Amputee	
	MAA2090M	Amputee Sling	L LL XL XXL
	MAA2091M	4pt Double Amp with Comm	LXL
	MAA4000M	Sling 4pt Std Padded	L LL XL XXL
	MAA4031M	4pt Toilet Sling Headsupp	L LL XL XXL
	MAA4040M	4pt Padded hook and loop	LXL
	MAA4050M	4pt Comfort Deluxe Padded	S L LL XL XXL
	MAA4060M	Sling 4pt Mesh	L LL XL XXL
	MAA4061M	4pt Padded Mesh Sling	LLLXL
	MAA4070M	4pt R.Leg Amputee Padded	L LL XL

4pt L.Leg Amputee Padded

Padded Sling Extended Leg

4pt Mesh Double Amputee

Sling 4pt Mesh +10cm

Standard Clip Flites

MAA4080M

MAA4100M

MAA4160M

MAA7090M

MFA1000M

L LL XL

L LL XL

LXL

L LL XL XXL

L LL XL XXL

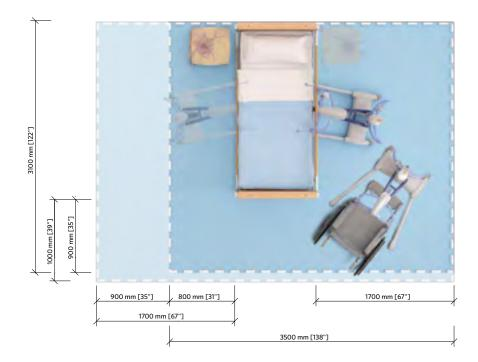
SPREADER BAR #	SLING #	NAME	SIZE
#700-19316-BOX - Power DPS	Large Combi 227k	9	
	MAA2000M	Sling 4pt Std Unpadded	L LL XL XXL
	MAA2040M	4pt All Day Unpadded Sling	LLXL
(1 W	MAA2050M	4pt All Day Double Amputee	LLXL
	MAA2070M	4pt All Day Mesh Sling	L LL XL
	MAA2080M	4pt All Day Double Amputee	
	MAA2090M	Amputee Sling	L LL XL XXL
	MAA2091M	4pt Double Amp with Comm	LXL
	MAA4000M	Sling 4pt Std Padded	L LL XL XXL
	MAA4031M	4pt Toilet Sling Headsupp	L LL XL XXL
	MAA4040M	4pt Padded hook and loop	LXL
	MAA4050M	4pt Comfort Deluxe Padded	S L LL XL XXL
	MAA4060M	Sling 4pt Mesh	L LL XL XXL
	MAA4061M	4pt Padded Mesh Sling	LLLXL
	MAA4070M	4pt R.Leg Amputee Padded	L LL XL
	MAA4080M	4pt L.Leg Amputee Padded	LLLXL
	MAA4100M	Padded Sling Extended Leg	L LL XL XXL
	MAA4160M	Sling 4pt Mesh +10cm	LLLXL
	MAA7090M	4pt Mesh Double Amputee	LXL
	MFA1000M	Standard Clip Flites	L LL XL XXL
#700-19302 - Stretcher Combi			
**	MAA1150	Soft Stretcher with Hole	LXL
- trans	MAA1151	Soft Stretcher no Hole	LXL
- The same of the	MAA1152	Stretcher/Mesh/Commode Hole	LXL
	MFA5000	Stretcher Flite	One
	700-14945	Strap stretcher	One size

700-05425

One size

Ferno Scoop Stretcher + Dual Loop Straps

SPACE REQUIREMENTS



For more information about Space requirement, consult the Arjo Guide for Architects and Planners website.





- Blue area shows the minimum working area required for the staff to be able to use the floor lift in an ergonomic way from one side.
- Light blue area shows required extension of working area to facilitate activities from either side to provide adequate access for the patient, floor lift and assisting carer.





Maxi Twin®

The open design of Maxi Twin can enhance safe working practices for caregivers when performing transfers of dependent patients or residents.

ARJO MOBILITY GALLERY



D. Unable to weight bear through feet. Is able to sit if well supported.
 E. Difficulty maintaining sitting hence might remain lying/partially lying in bed.
 Please contact Arjo for further information.





SCALE (OPTION)

Suspended scale available as option which supports an efficient weighing routine.

MANOEUVRABILITY ·

The twin-mast design distributes the weight evenly and the large handholds enable the caregivers to manoeuvre the lift.

HIGH FRICTION SOLUTION

The friction solution reduces the spreader bar from swinging during patient transfers.

POWERED DPS

The powered dynamic positioning system (PDPS) minimises manual handling and improves precision when positioning the patient.

ERGONOMIC HANDLING

The Maxi Twin dual mast provides convenient positioning handles for the use by caregivers of a variety of heights.

TOTAL LOCK BRAKES -

Both axis of the wheels are lockable



With a choice of different loop spreader bar sizes and a 4-point spreader bar with powered DPS, there are options for patients with different needs.



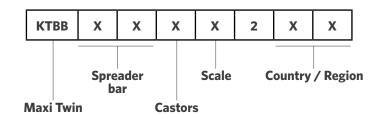




PRODUCT INFORMATION

GENERAL	
Maximum safe working load	182 kg (400 lbs)
Lift weight (with spreader bar and battery)	58 kg (126 lbs)
Maximum lifting height	1460 mm (57 5/8")
Minimum lifting height	230 mm (9 1/8")
Lifting stroke	1230 mm (48 1/2")
Minimum total storage height	1370 mm (54")
External width legs closed	755 mm (29 3/4")
External width legs open	1371 mm (54")
Internal width leg closed	630 mm (24 7/8")
Internal width leg open	1231 mm (48 1/2")
Leg clearance (floor to top of legs)	115 mm (4 5/8")
Chassis clearance (floor to bottom of chassis)	31 mm (11/5")
Lift length	1298 mm (511/8")
Turning diameter	1440 mm (56 2/3")
Lift protection class	1440 mm (56 2/3)
Hand control protection class	IPX7
Battery shows in disease.	24V, 2.5 Ah NiMH
Battery charge indicator	
Emergency stop and system failure override	
Automatic saftety cut-out if lowered onto an obstacle	
Low friction castors, the rear two with brakes	
BATTERIES Battery	24 V DC, 2.5 Ah NiMH Arjo NEA0100-083
HAND CONTROL	24 V DC, 2.5 ATTNIWITATIONEAUTO0-003
It is made out of extremely durable material with an integrated hook	IPX7
The caregiver has complete control of the following powered features	Raising and lowering of the lift Opening and closing of chassis legs Powered DPS
SAFETY FEATURES	
Emergency stopping device (red button)	Stop all electric functions
Automatic safety cut-out	To prevent raising excess weight
System failure lower override (red ring)	In case of control handset/dual switch malfunctioning, with a resident/patient still supported by the sling, the lowering process can be continued
Automatic stop function	To avoid lowering jib or spreader bar on the resident/patient or any obstruction
Medical equipment	Type BF
Compliant with	CAN/CSA C22.2 NO.601 1-M 90, IEC 60601-1-2, UL 60601-1, ISO 10993, ISO 12182 and ISO 10535
·	10770/100 12102 4114 100 10000
SCALE INFORMATION	
SCALE INFORMATION Maximum number of scale intervals	2000 (d=e)
SCALE INFORMATION Maximum number of scale intervals Maximum capacity (E max)	2000 (d=e) 200 kg (440 lbs)
SCALE INFORMATION Maximum number of scale intervals Maximum capacity (E max) Minimum capacity	2000 (d=e) 200 kg (440 lbs) 2kg (4.4 lbs)
SCALE INFORMATION Maximum number of scale intervals Maximum capacity (E max) Minimum capacity Minimum verification interval(e)	2000 (d=e) 200 kg (440 lbs) 2kg (4.4 lbs) 100 g (3.52 oz)
SCALE INFORMATION Maximum number of scale intervals Maximum capacity (E max) Minimum capacity	2000 (d=e) 200 kg (440 lbs) 2 kg (4.4 lbs) 100 g (3.52 oz) 5 digits
SCALE INFORMATION Maximum number of scale intervals Maximum capacity (E max) Minimum capacity Minimum verification interval(e)	2000 (d=e) 200 kg (440 lbs) 2kg (4.4 lbs) 100 g (3.52 oz)
SCALE INFORMATION Maximum number of scale intervals Maximum capacity (E max) Minimum capacity Minimum verification interval(e) Display	2000 (d=e) 200 kg (440 lbs) 2 kg (4.4 lbs) 100 g (3.52 oz) 5 digits
SCALE INFORMATION Maximum number of scale intervals Maximum capacity (E max) Minimum capacity Minimum verification interval(e) Display Battery	2000 (d=e) 200 kg (440 lbs) 2kg (4.4 lbs) 100 g (3.52 oz) 5 digits 4 x AA cells
SCALE INFORMATION Maximum number of scale intervals Maximum capacity (E max) Minimum capacity Minimum verification interval(e) Display Battery Operating temperature range Dimensions (W x H X D) -scale unit Weight - scale unit	2000 (d=e) 200 kg (440 lbs) 2 kg (4.4 lbs) 100 g (3.52 oz) 5 digits 4 x AA cells -20 °C to +60 °C (-68 °F to +140 °F)
SCALE INFORMATION Maximum number of scale intervals Maximum capacity (E max) Minimum capacity Minimum verification interval(e) Display Battery Operating temperature range Dimensions (W x H X D) -scale unit	2000 (d=e) 200 kg (440 lbs) 2 kg (4.4 lbs) 100 g (3.52 oz) 5 digits 4 x AA cells -20 °C to +60 °C (-68 °F to +140 °F) 165 x 87 x 70 mm (6.5 x 3.43 x 2.76")

PRODUCT NOMENCLATURE





SPR	EADER BAR:
2D	Dedicated loop small
2E	Dedicated loop medium
2F	Dedicated loop large
4A	Dedicated Manual DPS
4B	Dedicated Powered DPS

U S	tandard scale
00111	
COUN	ITRY/REGION:
WW	Rest of the world
AU	Australia
JP	Japan
IL	Israel
CN	China

SCALE: Χ

None

Class III scale

Standard castors Extra low castors

General Note: Product and accessories availability may vary depending on your region.

CASTORS:

MOST COMMON SPARE PARTS AND ACCESSORIES

	ARTICLE #	DESCRIPTION
1	8560020	6 function handset
1	8560016	4 function handset
2	8350891-031	Battery holder
3	NEA0100-083	Battery
4	CFA3000-03A	Scale for Maxi Twin - Class III (Compatible with PDPS only)
	NEA8000-WW	Wall-mounted charger - World wide
	NEA8000-AU	Wall-mounted charger - Australia and Japan
	KPX20690.0	Cover pad

This list represents the most frequently sold spare parts and/ or accessories. For a complete list, refer to the product parts list.









SPREADER BARS WITH COMPATIBLE SLINGS

SPREADER BAR	ARTICLE #	NAME	SIZE
S8561708-24 - Loop small			
	AHD001	Disposable Repositioning Sling	One size
4	MAA6000	Repositioning Sling	One size
	MFA2000	Standard Loop Flites	SM
را ان	MLA2000	LoopSling with Head Support	SM
	MLAAS2000	LoopSling H/S All Day Solid	S M L XL
	MLA3000	Low-back Quick Sling	SM
	MLA4031	Loop Toilet with Headsupp.	SM
	MLA4060	LoopSling Bath Headsupp.	SM
	MLA4531	Loop Toilet w/o Headsupp.	SM
	MLA7000	Hammock Amputee Sling H/S	SM
S8561710-24 - Loop medium			
	AHD001	Disposable Repositioning Sling	One size
	MAA6000	Repositioning Sling	One size
()	MFA2000	Standard Loop Flites	S M L XL
(g g)	MLA2000	LoopSling with Head Support	S M L XL
	MLAAS2000	LoopSling H/S All Day Solid	S M L XL
	MLA3000	Low-back Quick Sling	S M L XL
	MLA4031	Loop Toilet with Headsupp.	S M L XL
	MLA4060	LoopSling Bath Headsupp.	S M L XL
	MLA4531	Loop Toilet w/o Headsupp.	S M L XL
C0F/1700 24	MLA7000	Hammock Amputee Sling H/S	S M L XL
S8561709-24 - Loop large	MFA2000	Standard Loop Flites	M L XL
4.4	MLA2000	LoopSling with Head Support	M L XL
0	MLAAS2000	LoopSling With Head Support LoopSling H/S All Day Solid	M L XL
V	MLA3000	Low-back Quick Sling	MEXI
	MLA4031	Loop Toilet with Headsupp.	M L XL
	MLA4060	LoopSling Bath Headsupp.	M L XL
	MLA4531	Loop Toilet w/o Headsupp.	M L XL
	MLA7000	Hammock Amputee Sling H/S	M L XL
S8561705-24 - Spreader Manu		Transmock Amputee Sinig 11/3	
	MAA2000M	Sling 4pt Std Unpadded	SMLU
	MAA2040M	4pt All Day Unpadded Sling	S M L LL
	MAA2050M	4pt All Day Double Amputee	SMLLL
	MAA2070M	4pt All Day Mesh Sling	S M L LL
1) .	MAA2080M	4pt All Day Double Amputee	SMLLL
	MAA2090M	Amputee Sling	S M L LL
	MAA2091M	4pt Double Amp with Comm	M
	MAA4000M	Sling 4pt Std Padded	S M L LL
	MAA4020M	4pt Padd Pediatric Sling	S
	MAA4031M	4pt Toilet Sling Headsupp	S M L LL
	MAA4040M	4pt Padded hook and loop	M

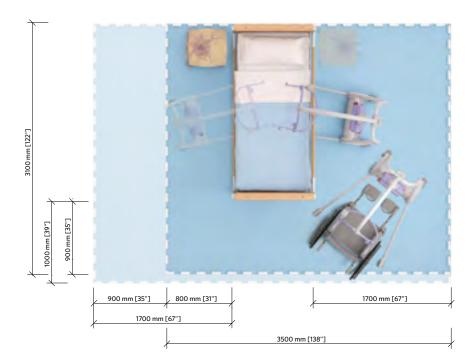
SPREADER BAR	ARTICLE #	NAME	SIZE
	MAA4050M	4pt Comfort Deluxe Padded	SMLL
	MAA4060M	Sling 4pt Mesh	SMLL
~	MAA4061M	4pt Padded Mesh Sling	SMLL
1	MAA4070M	4pt R.Leg Amputee Padded	M
	MAA4080M	4pt L.Leg Amputee Padded	M L LL
	MAA4100M	Padded Sling Extended Leg	SMLL
	MAA4160M	Sling 4pt Mesh +10cm	M L LL
	MAA7090M	4pt Mesh Double Amputee	M
	MFA1000M	Standard Clip Flites	S M L LL

#S8561733-24 - Spreader Powered DPS / # S8559973-24 - Spreader Powered DPS with Scale



MAA2000M	Sling 4pt Std Unpadded	S M L LL XL
MAA2040M	4pt All Day Unpadded Sling	S M L LL XL
MAA2050M	4pt All Day Double Amputee	S M L LL XL
MAA2070M	4pt All Day Mesh Sling	S M L LL XL
MAA2080M	4pt All Day Double Amputee	S M L LL
MAA2090M	Amputee Sling	S M L LL XL
MAA2091M	4pt Double Amp with Comm	M L XL
MAA4000M	Sling 4pt Std Padded	S M L LL XL
MAA4020M	4pt Padd Pediatric Sling	S
MAA4031M	4pt Toilet Sling Headsupp	S M L LL XL
MAA4040M	4pt Padded hook and loop	M L XL
MAA4050M	4pt Comfort Deluxe Padded	S M L LL XL
MAA4060M	Sling 4pt Mesh	S M L LL XL
MAA4061M	4pt Padded Mesh Sling	S M L LL XL
MAA4070M	4pt R.Leg Amputee Padded	M L LL XL
MAA4080M	4pt L.Leg Amputee Padded	M L LL XL
MAA4100M	Padded Sling Extended Leg	S M L LL XL
MAA4160M	Sling 4pt Mesh +10cm	M L LL XL
MAA7090M	4pt Mesh Double Amputee	M L XL
MFA1000M	Standard Clip Flites	S M L LL XL

SPARE REQUIREMENTS




For more information about Space requirement, consult the Arjo Guide for Architects and Planners website.





- Blue area shows the minimum working area required for the staff to be able to use the floor lift in an ergonomic way from one side.
- Light blue area shows required extension of working area to facilitate activities from either side to provide adequate access for the patient, floor lift and assisting carer.





Maxi Twin® Compact

Maxi Twin Compact is a smaller version of Maxi Twin floor lift, designed to access limited spaces in care facilities.



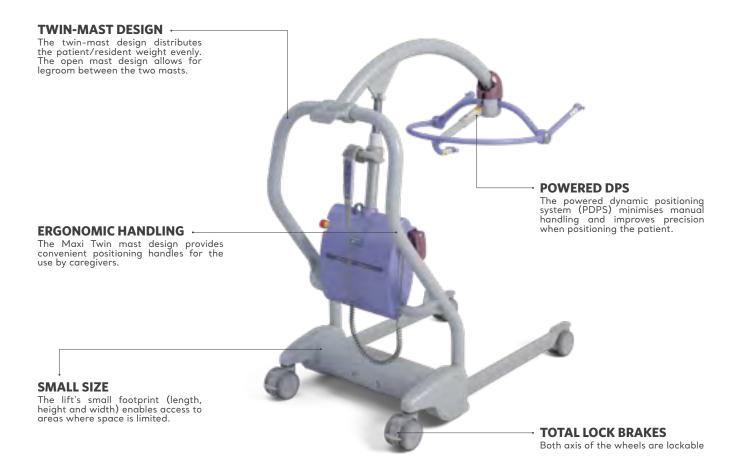
ARJO MOBILITY GALLERY



D. Unable to weight bear through feet. Is able to sit if well supported.
 E. Difficulty maintaining sitting hence might remain lying/partially lying in bed.
 Please contact Arjo for further information.









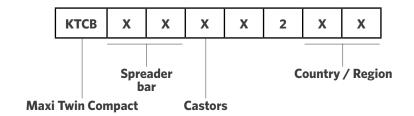




PRODUCT INFORMATION

GENERAL	
Maximum safe working load	160 kg (350 lbs)
Lift weight (with spreader bar and battery)	48 kg (103 lbs)
Maximum lifting height	1375 mm (54 1/8")
Minimum lifting height	290 mm (11 3/8")
Lifting stroke	1080 mm (42 1/2")
Minimum total storage height	1125 mm (44 1/4")
External width legs closed	660 mm (26")
External width legs open	1105 mm (43 1/2")
Internal width leg closed	520 mm (20 1/2")
Internal width leg open	965 mm (38")
Leg clearance (floor to top of legs)	115 mm (4 1/2")
Chassis clearance (floor to bottom of chassis)	30 mm (11/4")
Lift length	1100 mm (43")
Turning diameter	1310 mm (51 1/2")
Lift protection class	IP24
Hand control protection class	IPX7
Battery	24V, 2.5 Ah NiMH
Battery charge indicator	
Emergency stop and system failure override	
Automatic saftety cut-out if lowered onto an obstacle	
Low friction castors, the rear two with brakes	
BATTERIES	
Battery	(2X) 24 V, 2.5 Ah NiMH Arjo NEA0100-083
HAND CONTROL	
It is made out of extremely durable material with an integrated hook	IPX7
The caregiver has complete control of the following powered features	Raising and lowering of the liftOpening and closing of chassis legsPowered DPS
SAFETY FEATURES	
Emergency stopping device (red button)	Stop all electric functions
Automatic safety cut-out	To prevent raising excess weight
System failure lower override (ring)	In case of control handset/dual switch malfunctioning, with a resident/ patient still supported by the sling, the lowering process can be continued
Automatic stop function	To avoid lowering jib or spreader bar on the resident/ patient or any obstruction
Medical equipment	Type BF
Compliant with	CAN/CSA C22.2 NO.6011-M 90, IEC 60601-1-2, UL 2601-1 and ISO 10535, ISO 60601-1-11

PRODUCT NOMENCLATURE





SPF	READER BAR:
4B	Dedicated Flat Powered DPS
CA	STORS:

COUNTRY/REGION:					
WW	Rest of the world				
AU	Australia				
JP	Japan				
KR	Korea				

General Note: Product and accessories availability may vary depending on your region.

MOST COMMON SPARE PARTS

	ARTICLE #	DESCRIPTION
1	8560020	Handset
2	8350891-031	Battery Holder
3	NEA0100-083	Batteries
4	8361079-083	Upper protection pad, dark red
	NEA8000-WW	Wall-mounted charger - World wide
	NEA8000-AU	Wall-mounted charger - Australia & Japan

This list represents the most frequently sold spare parts and/ or accessories. For a complete list, refer to the product parts list.









SPREADER BARS WITH COMPATIBLE SLINGS

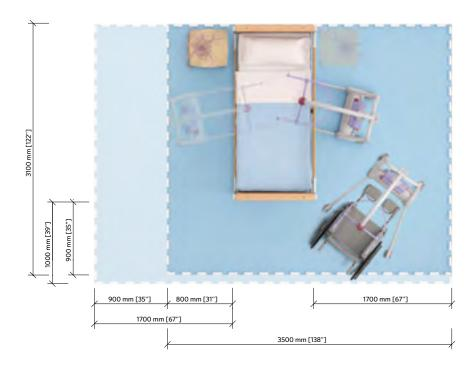
SPREADER BAR #	SLING #	NAME	SIZE			
8560677-014 - Flat Powered DPS Clips						
	MAA2000M	Sling 4pt Std Unpadded	S M L LL XL			
	MAA2040M	4pt All Day Unpadded Sling	S M L LL XL			
	MAA2050M	4pt All Day Double Amputee	S M L LL XL			
	MAA2070M	4pt All Day Mesh Sling	S M L LL XL			
	MAA2080M	4pt All Day Double Amputee	S M L LL XL			
	MAA2090M	Amputee Sling	S M L LL XL			
	MAA2091M	4pt Double Amp with Comm	M L XL			
	MAA4000M	Sling 4pt Std Padded	S M L LL XL			
	MAA4020M	4pt Padd Pediatric Sling	S			
	MAA4031M	4pt Toilet Sling Headsupp	S M L LL XL			
	MAA4040M	4pt Padded hook and loop	M L XL			
	MAA4050M	4pt Comfort Deluxe Padded	S M L LL XL			
	MAA4060M	Sling 4pt Mesh	S M L LL XL			
	MAA4061M	4pt Padded Mesh Sling	S M L LL XL			
	MAA4070M	4pt R.Leg Amputee Padded	M L LL XL			
	MAA4080M	4pt L.Leg Amputee Padded	M L LL XL			
	MAA4100M	Padded Sling Extended Leg	S M L LL XL			
	MAA4160M	Sling 4pt Mesh +10cm	M L LL XL			
	MAA7090M	4pt Mesh Double Amputee	M L XL			

Standard Clip Flites

MFA1000M

S M L LL XL

SPACE REQUIREMENTS



For more information about Space requirement, consult the Arjo Guide for Architects and Planners website.





- Blue area shows the minimum working area required for the staff to be able to use the floor lift in an ergonomic way from one side.
- Light blue area shows required extension of working area to facilitate activities from either side to provide adequate access for the patient, floor lift and assisting carer.





Maxi 500™

Maxi 500 floor lift has been designed to assist carers to perform transfers with dependent patients/residents in hospitals, nursing homes, homecare environments or other assisted living centres.

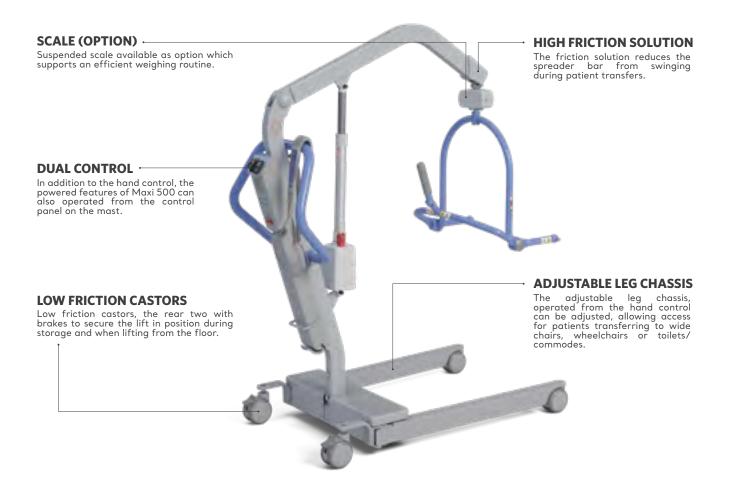
ARJO MOBILITY GALLERY



D. Unable to weight bear through feet. Is able to sit if well supported.
 E. Difficulty maintaining sitting hence might remain lying/partially lying in bed.
 Please contact Arjo for further information.











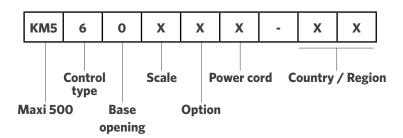


PRODUCT INFORMATION

GENERAL	
Maximum safe working load	227 kg (500 lbs)
Lift (with spreader bar and battery)	57 kg (126 lbs)
Maximum lifting height	1860 mm (73 1/4 in)
Minimum lifting height	650 mm (25 5/8 in)
Lifting stroke	1210 mm (47 5/8 in)
Minimum total storage height	1320 mm (52 in)
External width legs closed	680 mm 26 (3/4 in)
External width legs open	1080 mm (42 1/2 in)
Internal width leg closed	550 mm (21 2/3 in)
Internal width leg open	950 mm (37 2/5 in)
Leg clearance (floor to top of legs)	120 mm (4 3/4 in)
Chassis clearance (floor to bottom of chassis)	28 mm (11/8 in)
Lift length	1140 mm (44 7/8 in)
Turning diameter	1330 mm (55 3/8 in)
Lift protection class	IP24
Hand control protection class	IPX7
Battery	24V, 4 Ah
Battery charge indicator	
Service meter - displays the total useage of time (hours)	
Emergency stop and system failure override	
Automatic saftety cut-out if lowered onto an obstacle	

Low friction castors, the rear two with brakes

PRODUCT NOMENCLATURE





None

Manual DPS

Flat Manual DPS

Class III scale (suspended) **OPTION:** None Accessories adaptor 2 Base cover 3 Special color 4 Foldable 5 Special packaging (wood skid) 3-Point carry bar + Foldable 6 3-Point carry bar

Standard scale (suspended)

BO	POWER CORP		
PO	WER CORD:		
0	No power cord, no user manual		
1	UL (North America)		
4	AU (Australia)		
8	CE + UK		
Α	BR (Brazil)		

Wall charger, 2 battery packs

BASE OPENING:

Power

COU	NTRY/REGION:
00	Central Warehouse (Bare product)
01	United State of America
02	Canada
03	Belgium
04	Switzerland
05	Germany
06	France
07	Netherlands
08	United Kingdom
09	Italy
10	Spain
11	Sweden
12	Poland

COU	NTRY/REGION:
13	China
14	Middle East
15	Portugal
16	Norway
17	Czech Republic
18	Denmark
19	Lithuania
20	Russia
21	Turkey
22	Australia
23	New Zealand
24	Slovakia
25	Austria

COU	NTRY/REGION:
26	Hong Kong
27	Singapore
28	Japan
29	Korea
30	India
31	South Africa
32	Nigeria
33	Brazil
98	Europe
99	International
N/A	Europe + UK

General Note: Product and accessories availability may vary depending on your region.

MOST COMMON SPARE PARTS AND ACCESSORIES

	ARTICLE #	DESCRIPTION
1	8650016	Handset
2	NDA0100-20	Batteries pack 24V, 4 Ah as standard
3	700-00079	Rear caster
4	700-00088	Front caster
5	700-19344	Scale for Maxi 500
5	700-19345	Scale for Maxi 500 - Class III
	NDA8200-XX	Wall-mounted battery charger (without battery)













SPREADER BARS WITH COMPATIBLE SLINGS

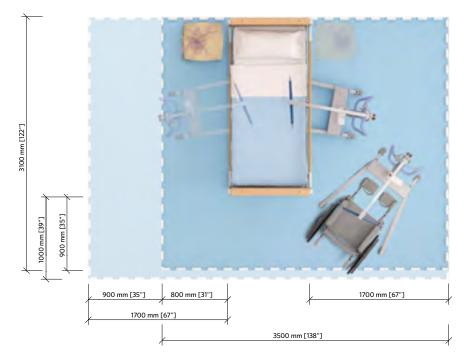
SPREADER BAR	ARTICLE #	NAME	SIZE
#700.05500 - Carry bar 2 hoo #700.05505 - Carry bar 2 hool			
	AHD001	Disposable Repositioning Sling	One size
	MAA6000	Repositioning Sling	One size
G	MFA2100	General Purpose Loop Flites	S M L XL XXL
	MLA2000	LoopSling with Head Support	S M L XL
	MLAAS2000	LoopSling H/S All Day Solid	S M L XL
	MLA3000	Low-back Quick Sling	S M L XL
	MLA4031	Loop Toilet with Headsupp.	S M L XL
	MLA4060	LoopSling Bath Headsupp.	S M L XL
	MLA4531	Loop Toilet w/o Headsupp.	S M L XL
	MLA7000	Hammock Amputee Sling H/S	S M L XL
#700-05501 - Maxi 500 2 hooks #700-05502 - Maxi 500 2 hooks with scale			
	AHD001	Disposable Repositioning Sling	One size
	MAA6000	Repositioning Sling	One size
G	MFA2000	Standard Loop Flites	M L XL
	MLA2000	LoopSling with Head Support	S M L XL

SPREADER BAR	ARTICLE #	NAME	SIZE
#700-19342-BOX - DPS Manual Open Floor Lift			
	MAA2000M	Sling 4pt Std Unpadded	SMLL
<u> </u>	MAA2040M	4pt All Day Unpadded Sling	SMLL
()	MAA2050M	4pt All Day Double Amputee	SMLLL
	MAA2070M	4pt All Day Mesh Sling	SMLL
	MAA2080M	4pt All Day Double Amputee	SMLLL
	MAA2090M	Amputee Sling	SMLL
	MAA2091M	4pt Double Amp with Comm	M
	MAA4000M	Sling 4pt Std Padded	SMLL
	MAA4020M	4pt Padd Pediatric Sling	S
	MAA4031M	4pt Toilet Sling Headsupp	SMLL
	MAA4040M	4pt Padded hook and loop	M
	MAA4050M	4pt Comfort Deluxe Padded	SMLL
	MAA4060M	Sling 4pt Mesh	SMLLL
	MAA4061M	4pt Padded Mesh Sling	SMLL
	MAA4070M	4pt R.Leg Amputee Padded	M
	MAA4080M	4pt L.Leg Amputee Padded	MLU
	MAA4100M	Padded Sling Extended Leg	S M L LL
	MAA4160M	Sling 4pt Mesh +10cm	MLL
	MAA7090M	4pt Mesh Double Amputee	M
	MFA1000M	Standard Clip Flites	SMLL
700-19343 - Maxi 500 DPS			
_	MAA2000M	Sling 4pt Std Unpadded	S M L LL XL
<u>\$</u>	MAA2040M	4pt All Day Unpadded Sling	S M L LL XL
Mil	MAA2050M	4pt All Day Double Amputee	S M L LL XL
	MAA2070M	4pt All Day Mesh Sling	S M L LL XL
	MAA2080M	4pt All Day Double Amputee	S M L LL



MAA2000M	Sling 4pt Std Unpadded	S M L LL XL
MAA2040M	4pt All Day Unpadded Sling	S M L LL XL
MAA2050M	4pt All Day Double Amputee	S M L LL XL
MAA2070M	4pt All Day Mesh Sling	S M L LL XL
MAA2080M	4pt All Day Double Amputee	SMLL
MAA2090M	Amputee Sling	S M L LL XL
MAA2091M	4pt Double Amp with Comm	M L XL
MAA4000M	Sling 4pt Std Padded	S M L LL XL
MAA4020M	4pt Padd Pediatric Sling	S
MAA4031M	4pt Toilet Sling Headsupp	S M L LL XL
MAA4040M	4pt Padded hook and loop Flap	M L XL
MAA4050M	4pt Comfort Deluxe Padded	S M L LL XL
MAA4060M	Sling 4pt Mesh	S M L LL XL
MAA4061M	4pt Padded Mesh Sling	S M L LL XL
MAA4070M	4pt R.Leg Amputee Padded	M L LL XL
MAA4080M	4pt L.Leg Amputee Padded	M L LL XL
MAA4100M	Padded Sling Extended Leg	S M L LL XL
MAA4160M	Sling 4pt Mesh +10cm	M L LL XL
MAA7090M	4pt Mesh Double Amputee	M L XL
MFA1000M	Standard Clip Flites	S M L LL XL

SPACE REQUIREMENTS



For more information about Space requirement, consult the Arjo Guide for Architects and Planners website.





- Blue area shows the minimum working area required for the staff to be able to use the floor lift in an ergonomic way from one side.
- Light blue area shows required extension of working area to facilitate activities from either side to provide adequate access for the patient, floor lift and assisting carer.





Minstrel

Minstrel is the classic loop sling lift for your everyday transfer routines with dependent residents.

ARJO MOBILITY GALLERY



D. Unable to weight bear through feet. Is able to sit if well supported.
 E. Difficulty maintaining sitting hence might remain lying/partially lying in bed.
 Please contact Arjo for further information.











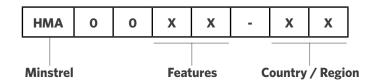


PRODUCT INFORMATION

GENERAL	
Maximum safe working load	190 kg (419 lbs)
Lift weight (with spreader bar and battery)	56 kg (123 lbs)
Maximum lifting height	2000 mm (78 ³ / ₄ ")
Minimum lifting height	625 mm (24 ½")
Lifting stroke	1375 mm (54 1/8")
Minimum total storage height	1330 mm (52 3/8")
External width legs closed	645 mm (25 3/8")
External width legs open	1181 mm (46 1/2")
Internal width leg closed	545 mm (211/2")
Internal width leg open	1080 mm (42 ½")
Leg clearance (floor to top of legs)	110 mm (4 1/3")
Chassis clearance (floor to bottom of chassis)	45 mm (13/4")
Lift length	1275 mm (50 ¼")
Turning diameter	1420 mm (56")
Lift protection class	IPX4
Hand control protection class	IPX7
Battery	24V, 4 Ah
Battery charge indicator	
Service meter - displays the total usage of time (hours)	
Emergency stop and system failure override	
Automatic saftety cut-out if lowered onto an obstacle	
Low friction castors, the rear two with brakes	
LOW FRICTION CASTORS, THE REAR TWO WITH BRAKES	
Minstrel	190 kg (420 lbs)
All slings	Check the safe working load on the sling label
ELECTRICAL	
Battery type	Rechargeable sealed lead acid battery
Battery capacity	24 V DC 4 Ah
Hoist - protection class - intrusion of moisture	IPX4
Hoist - protection class - protection against electric shock	Internal electrical device
Nominal hoist voltage	24 V
Fuse	6A (Thermal over-current circuit breaker)
Fuse - PCBA	20A
Fuse - battery	30A
Battery charger type	FW7318M/24
Battery charger - protection class - protection against electric shock	Class II double insulated
Battery Charger part number (country code in parentheses)	NDA8200-INT
Operating force of controls	<5N

Medical equipment: Type B protection against electrical shock in accordance with IEC 60601-1.

PRODUCT NOMENCLATURE





FEA	TURES:
01	Mechanical chassis without scale
06	Mechanical chassis with scale
07	Electrical chassis with scale
11	Electrical chassis without scale

COUN.	TRY/REGION:
Empty	European plug of main lead (Type C)
UK	British plug of main lead (Type G)
US	American plug of main lead (Type A)
AU	Australia plug of main lead (Type I)
BR	Brazil power cord (Type C with inmetro approval)

General Note: Product and accessories availability may vary depending on your region.

MOST COMMON SPARE PARTS AND ACCESSORIES

ARTICLE #	DESCRIPTION
HMX1095-M-F	Scale for Minstrel
NDA0100-20	Battery pack ah 4.0Ah
KTX00890.0	Handset
HMX977	4 Function handset
NDA8200-INT	Wall mounted batt charger -int
	HMX1095-M-F NDA0100-20 KTX00890.0 HMX977

This list represents the most frequently sold spare parts and/ or accessories. For a complete list, refer to the product parts list.



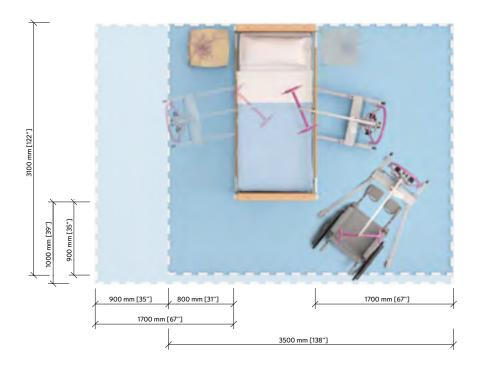




SPREADER BARS WITH COMPATIBLE SLINGS



SPACE REQUIREMENTS



For more information about Space requirement, consult the Arjo Guide for Architects and Planners website.



- Blue area shows the minimum working area required for the staff to be able to use the floor lift in an ergonomic way from one side.
- Light blue area shows required extension of working area to facilitate activities from either side to provide adequate access for the patient, floor lift and assisting carer.





Tenor®

Tenor mobile floor lift is specifically designed for lifting and transferring plus-size patients.


ARJO MOBILITY GALLERY



D. Unable to weight bear through feet. Is able to sit if well supported.
 E. Difficulty maintaining sitting hence might remain lying/partially lying in bed.
 Please contact Arjo for further information.







SHAPED FOR STRENGTH

Curved jib design with a capacity to lift 320kg (704 lbs). Curved boom design maximises lifting clearance; important for 360 degree rotation of patient when lifted.

SCALE (OPTION)

Suspended scale available as option which supports an easier weighing routine.

SPREADING THE WEIGHT

Using the 4-point bariatric spreader bar provides a wider gap between the shoulder and leg hooks. This distributes the patient's weight and is designed to reduce the squeezing forces from sling.



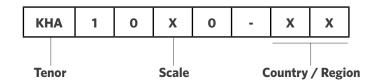




PRODUCT INFORMATION

GENERAL		
Maximum safe working load	320 kg (704 lbs)	
Lift weight (with spreader bar and battery)	69.1 kg (152.3 lbs)	
Maximum lifting height	1860 mm (73 1/5")	
Minimum lifting height	600 mm (23 5/8")	
Lifting stroke	1260 mm (49 5/8")	
Minimum total storage height	1470 mm (57 7/8")	
External width legs closed	745 mm (29 3/8")	
External width legs open	1250 mm (49 1/5")	
Internal width leg closed	625 mm (24 5/8")	
Internal width leg open	1160 mm (45 5/8")	
Leg clearance (floor to top of legs)	105 mm (4 1/8")	
Chassis clearance (floor to bottom of chassis)	20 mm (3/4")	
Lift length	1485 mm (58 1/2")	
Turning diameter	1650 mm (65")	
Lift protection class	IPX4	
Hand control protection class	IPX7	
Battery	24V, 4 Ah	
Battery charge indicator		
Service meter - displays the total usage of time (hours)		
Emergency stop and system failure override		
Automatic saftety cut-out if lowered onto an obstacle		
Low friction castors, the rear two with brakes		
BATTERY TYPE RECHARGEABLE-SEALED LEAD ACID		
Battery	24V DC, 4 Ah, rechargeable sealed lead acid	
The BDI (Battery Discharge Indicator) shows the status of the battery, whil	e the minute meter monitors and measures the activity of Tenor.	
Handset - Protection class	IPX 7	
LIFT – PROTECTION CLASS		
Lift nominal voltage	24V DC	
Overload fuse	15 AMPS	
SCALE		
Power supply	9V DC	
Battery life Approximatively 3000 readings		

PRODUCT NOMENCLATURE





SCALE:		
0	None	
1	Standard scale	

COUNTRY/REGION:		
Empty	European plug of main lead (Type C)	
UK	British plug of main lead (Type G)	
US	American plug of main lead (Type A)	
AU	Australia plug of main lead (Type I)	
BR	Brazil power cord (Type C with inmetro approval)	
ZA	South african plug of main lead (Type M)	

General Note: Product and accessories availability may vary depending on your region.

MOST COMMON SPARE PARTS AND ACCESSORIES

	ARTICLE #	DESCRIPTION
1	HMX1095-T-F	Scale for Tenor
2	NDA0100-20	Battery pack ah 4.0Ah
3	HMX977	4 Function handset
4	TEN.131	Black cover 4p yoke tenor
5	RKT.110	Chassis spreading unit kit Left tenor
5	RKT.120	Chassis spreading unit kit Right tenor
6	RKT.130	Castor kit Front tenor
7	RKT.140	Castor kit Back tenor
	RKT.300	Spreader bar parts kit tenor
	RKT.401	Spreader bar parts kit tenor scale
	RKT.450	Tenor scale spare part
	RKT.560	Actuator kit tenor
	NDA8200-INT	Wall mounted batt charger -int









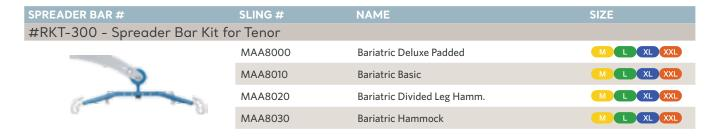




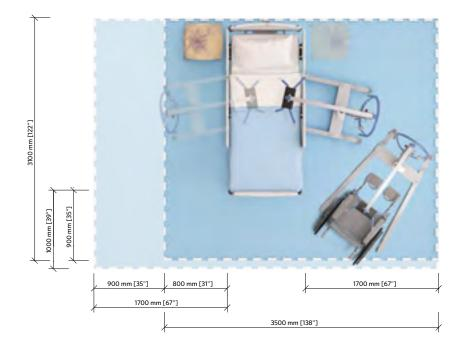


This list represents the most frequently sold spare parts and/or accessories. For a complete list, refer to the product parts list.

SPREADER BARS WITH COMPATIBLE SLINGS



SPACE REQUIREMENTS



For more information about Space requirement, consult the Arjo Guide for Architects and Planners website.



- Blue area shows the minimum working area required for the staff to be able to use the floor lift in an ergonomic way from one side.
- Light blue area shows required extension of working area to facilitate activities from either side to provide adequate access for the patient, floor lift and assisting carer.



Accessories





Maxi Cart 2




Maxi Cart[™] 2 cart is designed to support caregivers by reducing the amount of manual lifts within care facilities. Hanger bars and stretcher frames are detached from the cart as required, and re-attached when not in use.

Conveniently storing the hanger bars and stretcher frames on the cart ensures the equipment is always ready to use.

The trolley is also easy to manoeuvre and avoids caregivers having to carry cumbersome equipment around the care facility.

KEY FEATURES



PRODUCT NOMENCLATURE


	ARTICLE #	DESCRIPTION
1	MCA0002	Maxi Cart 2 (For spreader bars)



PRODUCT DIMENSION



Wall hooks



This storage system keeps the equipment close at hand while reducing space requirements.

PART NUMBERS

	ARTICLE #	DESCRIPTION
1	700-05959	Wall support kit (including 4 wall protective plates)
2	200-05952	Wall protective plate (1 pc)





PRODUCT DIMENSION







Appendix

Metric conversions and equivalents

The Metric Conversion Act of 1975, as amended by the Omnibus Trade and Competitiveness Act of 1988, establishes the SI (System International) metric system as the preferred system of measurement in the United States for trade and commerce.

Many products are currently manufactured and supplied in SI or "hard" metric sizes such as anchor bolts of 10 mm, 12 mm, etc. Where the inch-pound system is given or used, "soft" metric conversion can sometimes be used (but specifically not when selecting critical to only use the specified Imperial or Metric diameter bit).

The soft conversion diameters for anchor bolts is given by Table 1. Standard metric conversion factors commonly used for fastening products are given in Tables 2 & 3.

TABLE 1 - SOFT CONVERSION DIAMETERS			
IMPERIAL	HARD	SOFT	
SYSTEM	METRIC	METRIC	
Inch	mm	mm	
1/4	6.35	6	
5/16	7.94	8	
3/8	9.52	10	
1/2	12.70	12	
5/8	15.88	16	
3/4	19.05	20	
1	25.40	25	
1-1/4	31.75	32	

TABLE 2 - IMPERIAL TO	METRIC	
TO CONVERT	INTO	MULTIPLY BY
Length		
inch (in.)	millimeter (mm)	25.4
foot (ft)	meter (m)	0.3048
Area		
square inch (in²)	square millimeter (mm²)	645.16
square inch (in²)	square centimeter (cm²)	6.4516
square foot (ft²)	square meter (m²)	0.0929
Volume		
cubic inch (in³)	cubic centimeter (cm³)	16.3871
cubic foot (ft³)	cubic meter (m³)	0.0283
gallon (US gal)	liter (L)	3.7854
Force		
pound force (lbf)	newton (N)	4.4482
pound force (lbf)	kilonewton (kN)	0.0044
Pressure		
pound/square inch (psi)	newton/square millimeter (N/mm 2)	0.0069
pound/square inch (psi)	mega pascal (MPa)	0.0069
KIP/square inch (ksi)	mega pascal (MPa)	6.8946
pound/square foot (psf)	newton/square meter (N/m²)	47.8801
Torque or Bending N	Moment	
pound-forc inch (ft-lbs)	newton meter (N/m)	1.3558
pound-force foot (lbf·ft)	newton meter (N/m)	0.1130
Diaphragm Shear		
pounds/lineal foot (plf)	newton/meter (N/m)	14.5939

TABLE 3 - METRIC TO IMPERIAL				
TO CONVERT	INTO	MULTIPLY BY		
Length				
millimeter (mm)	inch (in.)	0.0394		
meter (m)	foot (ft)	3.2808		
Area				
square millimeter (mm²)	square inch (in²)	0.0016		
square centimeter (cm²)	square inch (in²)	0.1550		
square meter (m²)	square foot (ft²)	10.7639		
Volume				
cubic centimeter (cm³)	cubic inch (in³)	0.0610		
cubic meter (m³)	cubic foot (ft³)	35.3147		
liter (L)	gallon (US gal)	0.2642		
Force				
newton (N)	pound force (lbf)	0.2248		
kilonewton (kN)	pound force (lbf)	224.8089		
Pressure				
newton/square millimeter (N/mm²)	pound/square inch (psi)	145.0400		
mega pascal (MPa)	pound/square inch (psi)	145.0400		
mega pascal (MPa)	KIP/square inch (ksi)	0.1450		
newton/square meter (N/m^2)	pounds/square foot (psf)	0.0209		
Torque or Bending Moment				
newton meter (N/m)	foot pound (ft-lbs)	0.7376		
newton meter (N/m)	inch pound (in-lbs)	8.8496		
Diaphragm Shear				
newton/meter (N/m)	pounds/ lineal foot (plf)	0.0685		

Glossary

TERMS/ACRONYMS/SYMBOLS	DESCRIPTION
MISCELLANEOUS	
Augmented Reality (AR)	Augmented Reality is an interactive experience of a real-world environment where the objects that reside in the real world are enhanced by computer-generated perceptual information, sometimes across multiple sensory modalities, including visual, auditory, haptic, somatosensory and olfactory.
Brake force	Force required to stop a moving lift
Corporate Visual Identity (CVI)	Corporate Identity is a complete company graphic solution which you use to present yourself to your potential clients. Its main feature is a style that is recognizable in each corporate identity graphic design element.
Infection Control	Infection control is the discipline concerned with preventing no socomial or healthcare-associated infection. $ \\$
QR Code	QR codes are two-dimensional barcodes, they often contain data for a locator, identifier, or tracker that points to a website, an application or in this case Augmented Reality models
Rolling force	Force required to push the lift and maintining its movement
Start force	Force required to push the lift and make it move
SWL	Safe Working Load (SWL) is the maximum safe force that a piece of lifting equipment, lifting device or accessory can exert to lift, suspend, or lower, a given mass without fear of breaking.
XXS XS S M L LL XL One size	These symbols represent the available sizes for the corresponding slings
STANDARDS	
AAMI	The AAMI standards program consists of over 100 technical committees and working groups that produce Standards, Recommended Practices, and Technical Information Reports for medical devices. Standards and Recommended Practices represent a national consensus and many have been approved by the American National Standards Institute (ANSI) as American National Standards.
ANSI	The American National Standards Institute (ANSI) is a private non-profit organization that oversees the development of voluntary consensus standards for products, services, processes, systems, and personnel in the United States.[3] The organization also coordinates U.S. standards with international standards so that American products can be used worldwide.
DSDC	DSDC is the world leader on the design of services and environments for people with dementia.
IEC 60601	60601 is a widely accepted benchmark for medical electrical equipment and compliance with IEC60601-1 has become a requirement for the commercialisation of electrical medical equipment in many countries.
IEC 60601-1	Requirements of 60601-1 may be overridden or by passed by specific language in the standards for a particular product.
IP24	Protected against solid objects over 12 mm, e.g. persons fingers and against water sprayed from all directions - limited ingress permitted
IPX4	Protection against water sprayed from all directions - limited ingress permitted
IPX7	Protected against the effect of immersion between 15 cm and 1 m
IPX24	Protection against direct sprays of water up to 15o from the vertical and against impact of 2.0 joule (e.g. 500 g weight falling from 40 cm height)
ISO 10535	ISO 10535 specifies requirements and test methods only for hoists and body-support units intended for the transfer of disabled persons as classified in ISO 9999. The requirements of ISO 10535 are formulated with regard to the needs of both the disabled persons being hoisted and the attendant using the hoist.
Type BF	IEC 60601-1 uses the term applied part to refer to the part of the medical device which come into physical contact with the patient in order for the device to carry out its intended function Type BF is generally for devices that have conductive contact with the patient, or having medium or long term contact with the patient.
UL 2601-1	this Standard is primarily concerned with safety, it contains some requirements regarding reliable operation where this is connected with safety.

AUSTRALIA Arjo Australia Building B, Level 3 11 Talavera Road Macquarie Park, NSW, 2113,

Australia

Phone: 1800 072 040

BELGIQUE / BELGIË Arjo Belgium Evenbroekveld 16 9420 Erpe-Mere

Phone: +32 (0) 53 60 73 80 Fax: +32 (0) 53 60 73 81 E-mail: info.belgium@arjo.com

BRASIL

Arjo Brasil Equipamentos Médicos Ltda Rua Marina Ciufuli Zanfelice, 329 PB02

Galpão - Lapa

São Paulo - SP - Brasil CEP: 05040-000 Phone: 55-11-3588-5088 E-mail: vendas.latam@arjo.com E-mail: servicios.latam@arjo.com

Ario Canada Inc.

90 Matheson Boulevard West

Suite 350

CA-MISSISSAUGA, ON, L5R 3R3

Tel/Tél: +1 (905) 238-7880 Free: +1 (800) 665-4831 Fax: +1 (905) 238-7881 E-mail: info.canada@arjo.com

ČESKÁ REPUBLIKA Arjo Czech Republic s.r.o. Na Strzi 1702/65 140 00 Praha Czech Republic

Phone No: +420225092307 E-mail: info.cz@arjo.com

DANMARK

Arjo A/S

Vassingerødvej 52 DK-3540 LYNGE Tel: +45 49 13 84 86 Fax: +45 49 13 84 87

E-mail: dk kundeservice@arjo.com

DEUTSCHLAND Arjo GmbH

Peter-Sander-Strasse 10 DE-55252 MAINZ-KASTEL Tel: +49 (0) 6134 186 0 Fax: +49 (0) 6134 186 160 E-mail: info-de@arjo.com

ESPAÑA

ARJO IBERIA S.L. Poligono Can Salvatella c/ Cabanyes 1-7 08210 Barberà del Valles Barcelona - Spain

Telefono 1: +34 900 921 850 Telefono 2: +34 931 315 999 **FRANCE** Ario SAS

2 Avenue Alcide de Gasperi

CS 70133

FR-59436 RONCQ CEDEX Tél: +33 (0) 3 20 28 13 13

Fax: +33 (0) 3 20 28 13 14 E-mail: info.france@arjo.com

HONG KONG

Arjo Hong Kong Limited

Room 411-414, 4/F, Manhattan Centre, 8 Kwai Cheong Road, Kwai Chung, N.T.,

HONG KONG

Tel: +852 2960 7600 Fax: +852 2960 1711

Arjo Italia S.p.A.

Via Giacomo Peroni 400-402

IT-00131 ROMA Tel: +39 (0) 6 87426211 Fax: +39 (0) 6 87426222 E-mail: Italy.promo@arjo.com

MIDDLE EAST

Arjo Middle East FZ-LLC Office 908, 9th Floor, HQ Building, North Tower, Dubai Science Park, Al Barsha South P.O. Box 11488, Dubai, United Arab Emirates Direct +971 487 48053

+971 487 48072 Email: Info.ME@arjo.com

NEDERLAND

Arjo Nederland BV Biezenwei 21 4004 MB TIEL

Postbus 6116 4000 HC TIEL

Tel: +31 (0) 344 64 08 00 Fax: +31 (0) 344 64 08 85 E-mail: info.nl@arjo.com

NEW ZEALAND

Arjo Ltd 34 Vestey Drive Mount Wellington NZ-AUCKLAND 1060 Tel: +64 (0) 9 573 5344 Free Call: 0800 000 151 Fax: +64 (0) 9 573 5384

E-mail: nz.info@Arjo.com

NORGE

Arjo Norway AS Olaf Helsets vei 5 N-0694 OSLO Tel: +47 22 08 00 50 Faks: +47 22 08 00 51

E-mail: no.kundeservice@arjo.com

ÖSTERREICH Arjo Austria GmbH

Lemböckgasse 49 / Stiege A / 4.OG

A-1230 Wien Tel: +43 1 8 66 56 Fax: +43 1 866 56 7000 **POLSKA**

Arjo Polska Sp. z o.o. ul. Ks Piotra Wawrzyniaka 2 PL-62-052 KOMORNIKI (Poznań)

Tel: +48 61 662 15 50 Fax: +48 61 662 15 90 E-mail: arjo@arjo.com

PORTUGAL Arjo em Portugal MAQUET Portugal, Lda.

(Distribudor Exclusivo) Rua Poeta Bocage n.º 2 - 2G PT-1600-233 Lisboa

Tel: +351 214 189 815 Fax: +351 214 177 413 E-mail: Portugal@arjo.com

SUISSE / SCHWEIZ Arjo Switzerland AG Fabrikstrasse 8

Postfach CH-4614 HÄGENDORF Tél/Tel: +41 (0) 61 337 97 77

Fax: +41 (0) 61 311 97 42

Ario Scandinavia AB Riihitontuntie 7 C 02200 Espoo Finland

Puh: +358 9 6824 1260

E-mail: Asiakaspalvelu.finland@arjo.com

SVERIGE

Arjo International HQ Hans Michelsensgatan 10 SE-211 20 MALMÖ Tel: +46 (0) 10 494 7760 Fax: +46 (0) 10 494 7761 E-mail: kundservice@arjo.com

UNITED KINGDOM Arjo UK and Ireland Houghton Hall Park Houghton Regis

UK-DUNSTABLE LU5 5XF Tel: +44 (0) 1582 745 700 Fax: +44 (0) 1582 745 745 E-mail: sales.admin@arjo.com

USA

Arjo Inc.

2349 W Lake Street Suite 250 US-Addison, IL 60101 Tel: +1 (630) 307-2756 Free: +1 (800) 323-1245 Fax: +1 (630) 307 6195

E-mail: us.info@arjo.com

JAPAN

Arjo Japan K.K.

東京都港区虎ノ門三丁目7番8号 ランディック第2虎ノ門ビル9階 Tel: +81 (0)3-6435-6401 Fax: +81 (0)3-6435-6402 E-mail: info.japan@arjo.com

At Arjo, we believe that empowering movement within healthcare environments is essential to quality care. Our products and solutions are designed to promote a safe and dignified experience through patient handling, medical beds, personal hygiene, disinfection, diagnostics, and the prevention of pressure injuries and venous thromboembolism. With over 6000 people worldwide and 60 years caring for patients and healthcare professionals, we are committed to driving healthier outcomes for people facing mobility challenges. Arjo AB • Hans Michelsensgatan 10 • 211 20 Malmö • Sweden • +46 10 335 4500 www.arjo.com

Arjo.A00617.1.0.INT.EN

ano